

Antenna YE0008AA Datasheet

Antenna Services

Version: 1.4

Date: 2021-06-25

Status: Released



Our aim is to provide customers with timely and comprehensive service. For any assistance, please contact our company headquarters:

Quectel Wireless Solutions Co., Ltd.

Building 5, Shanghai Business Park Phase III (Area B), No.1016 Tianlin Road, Minhang District, Shanghai 200233, China

Tel: +86 21 5108 6236 Email: <u>info@quectel.com</u>

Or our local office. For more information, please visit:

http://www.quectel.com/support/sales.htm.

For technical support, or to report documentation errors, please visit:

http://www.quectel.com/support/technical.htm

Or email to support@quectel.com.

General Notes

Quectel offers the information as a service to its customers. The information provided is based upon customers' requirements. Quectel makes every effort to ensure the quality of the information it makes available. Quectel does not make any warranty as to the information contained herein, and does not accept any liability for any injury, loss or damage of any kind incurred by use of or reliance upon the information. All information supplied herein is subject to change without prior notice.

Disclaimer

While Quectel has made efforts to ensure that the functions and features under development are free from errors, it is possible that these functions and features could contain errors, inaccuracies and omissions. Unless otherwise provided by valid agreement, Quectel makes no warranties of any kind, implied or express, with respect to the use of features and functions under development. To the maximum extent permitted by law, Quectel excludes all liability for any loss or damage suffered in connection with the use of the functions and features under development, regardless of whether such loss or damage may have been foreseeable.

Duty of Confidentiality

The Receiving Party shall keep confidential all documentation and information provided by Quectel, except when the specific permission has been granted by Quectel. The Receiving Party shall not access or use Quectel's documentation and information for any purpose except as expressly provided herein. Furthermore, the Receiving Party shall not disclose any of the Quectel's documentation and information to any third party without the prior written consent by Quectel. For any noncompliance to the above requirements, unauthorized use, or other illegal or malicious use of the documentation and information, Quectel will reserve the right to take legal action.

Antenna_Datasheet 1 / 14



Copyright

The information contained here is proprietary technical information of Quectel. Transmitting, reproducing, disseminating and editing this document as well as using the content without permission are forbidden. Offenders will be held liable for payment of damages. All rights are reserved in the event of a patent grant or registration of a utility model or design.

Copyright © Quectel Wireless Solutions Co., Ltd. 2021. All rights reserved.

Antenna_Datasheet 2 / 14



About the Document

Revision History

Version	Date	Author	Note		
1.0	2020-06-03	Kenny YIN	Initial		
1.1	2021-01-12	Kenny YIN	Updated the antenna image in Chapter 2.		
1.2	2021-01-27	Kenny YIN	Added IP rating description in Chapter 3.		
1.3	2021-06-04	Kenny YIN	Updated working temperature in Chapter 3.		
1.4	2021-06-25	Aria CHU	Added the darkroom test environment picture in Chapter 4.5.		

Antenna_Datasheet 3 / 14



Contents

Abo	out the	e Document	3
Cor	ntents		4
1	Prod	uct Description	5
2	Prod	uct Features	5
3	Prod	uct Specifications	6
		all Performance	
		Test Environment	
		VSWR	
	4.3.	Efficiency	9
	4.4.	Gain	10
	4.5.	Radiation Pattern	11
5	Prod	uct Size	14



1 Product Description

The antenna is designed for superior performance, and can be widely used for wireless applications.

We provide comprehensive antenna design support such as simulation, testing and manufacturing for custom antenna solutions to meet your specific application needs.

2 Product Features

- 3G Stubby Antenna
- High efficiency
- Excellent performance



Antenna_Datasheet 5 / 14



3 Product Specifications

Passive Electrical Specifications				
Frequency Range	824–960 MHz; 1710–2170 MHz			
Input Impendence	50 Ω			
VSWR	≤ 3.5			
Gain	≤ 3 dBi			
Polarization Type	Linear			
Mechanical Specifications				
Antenna Size	52 mm × Φ 10 mm			
Casing	ABS			
Connector Type	SMA Male (center pin)			
Working Temperature	-40 °C to +85 °C			
Radome Color	Black			
IP Rating	IP65			

Antenna_Datasheet 6 / 14



4 Overall Performance

4.1. Test Environment

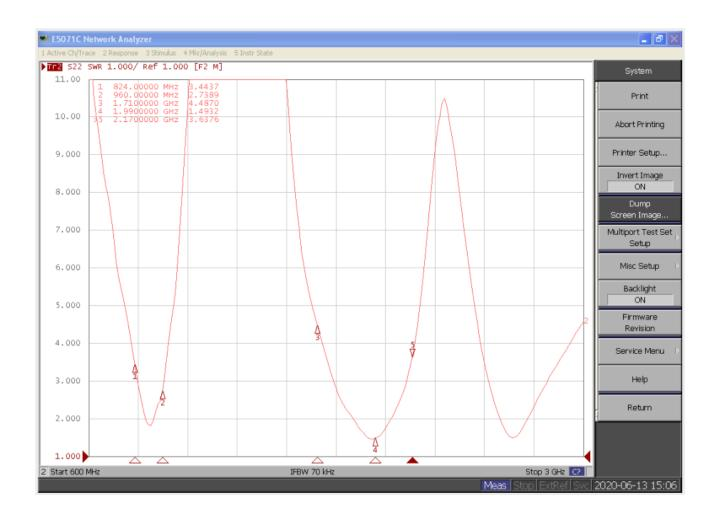
- KEYSIGHT VNA Network Analyzer E5063A 100 kHz 8.5 GHz.
- RayZone®2800 Chamber 5G (FR1) SISO/MIMO, 400 MHz 8.0 GHz.



Antenna_Datasheet 7 / 14



4.2. **VSWR**

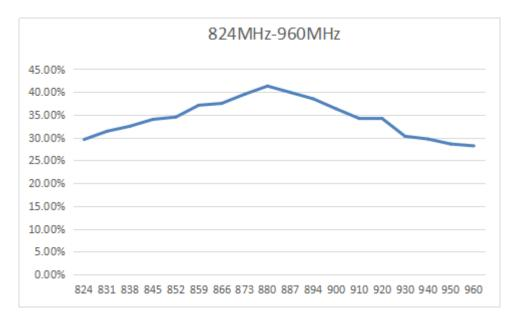


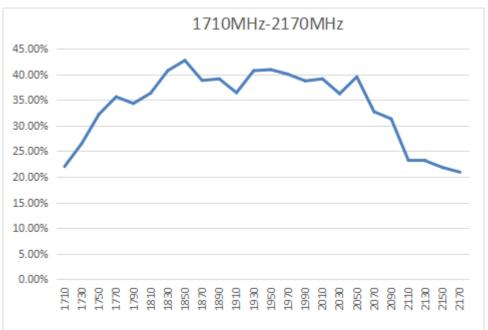
Frequency (MHz)	824	960	1710	1990	2170
VSWR	3.44	2.73	4.48	1.50	3.64

Antenna_Datasheet 8 / 14



4.3. Efficiency



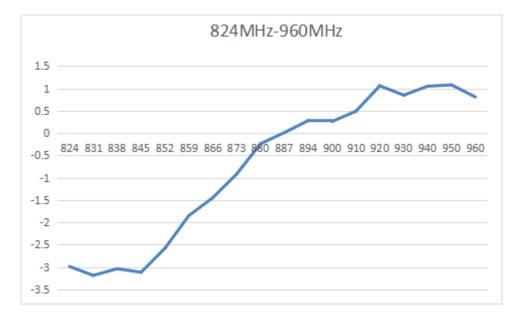


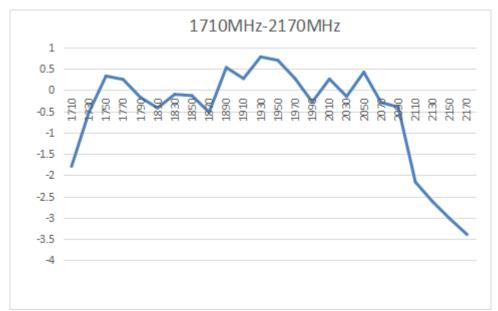
Frequency (MHz)	824	960	1710	1990	2170
Efficiency (%)	29.6	28.2	22	38.7	20.9

Antenna_Datasheet 9 / 14



4.4. Gain






Frequency (MHz)	824	960	1710	1990	2170
Gain (dBi)	-2.99	0.81	-1.79	-0.28	-3.39

Antenna_Datasheet 10 / 14



4.5. Radiation Pattern

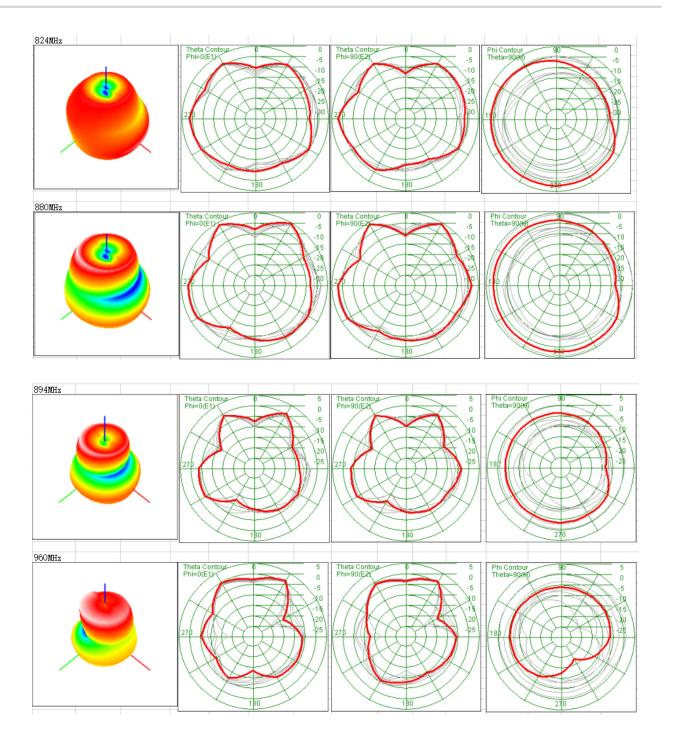
• Test condition: free space state.



H plane: the tangent of XY E1 plane: the tangent of XZ E2 plane: the tangent of YZ

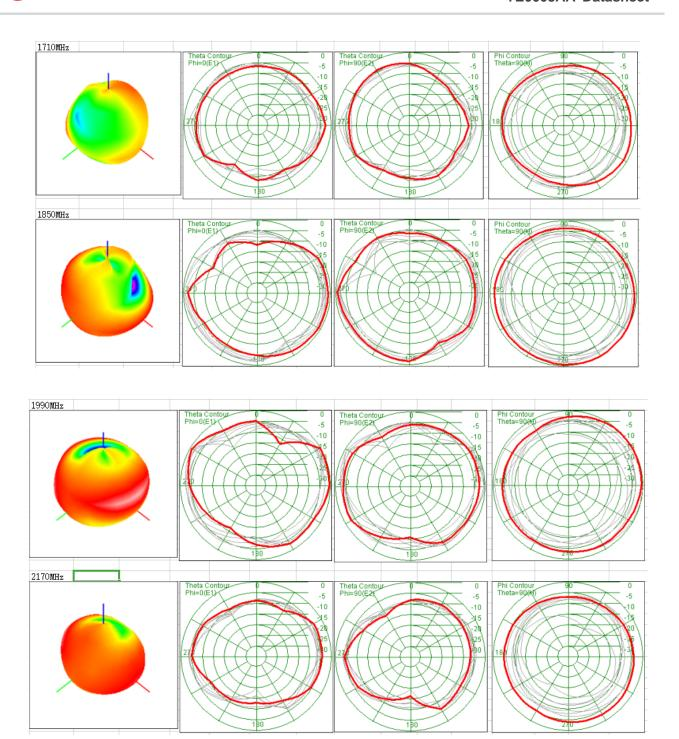
Antenna_Datasheet 11 / 14





Antenna_Datasheet 12 / 14

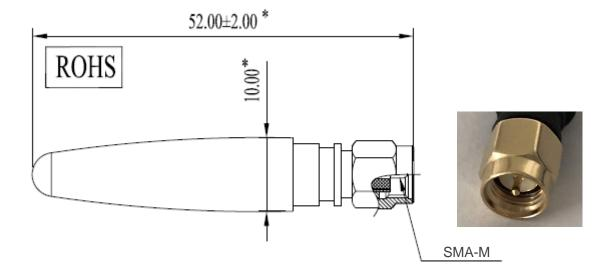




Antenna_Datasheet 13 / 14



5 Product Size



Antenna_Datasheet 14 / 14