ProLED-2W-CC180

Professional Led Modules; **5-15cm** 3D double-sided lightboxes



■ Features:

- luminous efficacy 170 lm/W
 - for indoor and outdoor use
 - 20 pcs in chain



CA CK

TECHNICAL DETAILS















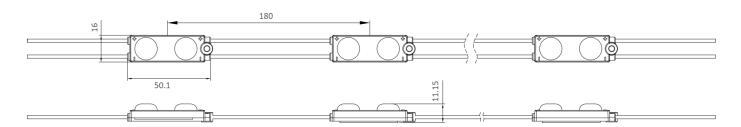


TECHNICAL DETAILS	
MODEL	ProLED-2W-CC180
Supply voltage	12V DC
Power consumption per module	0.72W
Chain power consumption	14.4W
Current consumption per module	60mA
LED diodes	LumiLEDS - 2835
Quantity of LEDs	2
Light color	White (~7000K)
Luminous flux	122lm (W)
Luminous flux density	170lm (W)
Color rendering index - CRI	≥80
Beam angle	175°
Current stabilization	No
Dimming	Yes
Module dimensions (L x W x H)	50 x 16 x 11mm
Cable length	130mm
Number of modules in 1m	5.5
Box weight	17kg
Packing	Chain – 20pcs / Bag – 100pcs / Box – 1600pcs
Montage	Adhesive tape / mounting screw
Lifetime	L70B50 > 50000h
Working temperature	-25°C ÷ 60°C
IP protection	IP67
Warranty	7 years



Professional Led Modules; **5-15cm** 3D double-sided lightboxes





Connection diagram

One-side power input:

Two-side power input:



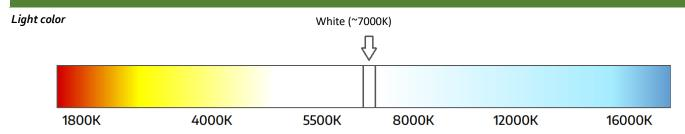


Maximum number of modules 20 pcs

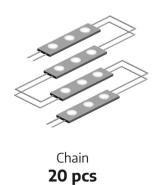
Maximum number of modules 40 pcs

It is acceptable to connect multiple chains in parallel, as long as the power supply provides sufficient power

Light color / CCT




Packing





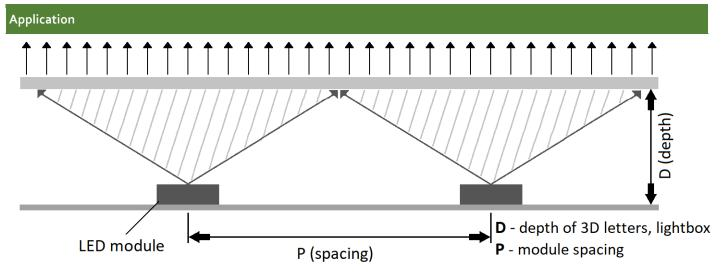




Box 2800 pcs




Professional Led Modules; **5-15cm** 3D double-sided lightboxes



optical performance proportion = $\frac{D}{P}$ = 1 : 1.3

Overall micro lens design can improve the lens uniformity performance.



Energy label / Beam Angle

