POSC24100A-H-2555-WH series

24V / 1A Wall mounted type AC/DC adaptor





- Universal AC input / Full range
- ErP step II / CEC level VI compliance
 - MTBF >100.000 h
- Protections: Overload / Short circuit / Over Voltage











ELECTRICAL SPECIFICATION

| MODEL | POSC24100A-H-2555-WH |
|---------------------------|-----------------------------------|
| OUTPUT | |
| Rated Voltage | 24V |
| Rated Current | 1A |
| Current Range | 0 ÷ 1A |
| Rated Power | 24W |
| Line Regulation | ± 5% |
| Load Regulation | ± 5% |
| Tolerance [3] | ± 8% |
| Ripple & Noise (max.) [2] | 200mV _{P-P} |
| Rise Time [4] | 100ms / 230VAC at 10% to 90% load |
| Hold up Time (typ.) | 3ms / 230VAC at full load |
| | |

| INPUT | |
|----------------------------------|--|
| Voltage Range | 90 ÷ 264VAC |
| Frequency Range | 47 ÷ 63Hz |
| Efiiciency (typ.) | 86.16% - Input115/230Vac / Average(25%+50%+75%+100%)/4 |
| AC Current (typ.) | 0.6A / 230VAC |
| No load Power Consumption (max.) | <0.10W |

| PROTECTIONS | |
|---------------|-----------------------------------|
| Overload | 1.10A-2.20A |
| Overtouu | Auto-recovery. |
| Short Circuit | Type: hiccup mode, auto-recovery. |
| Over Voltage | Type: auto-recovery. |
| | |

POSC24100A-H-2555-WH series



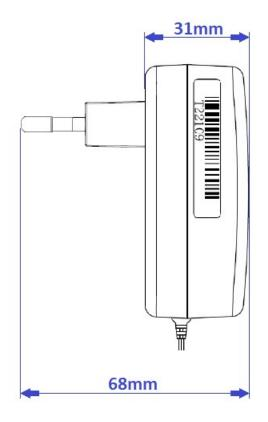
24V / 1A Wall mounted type AC/DC adaptor

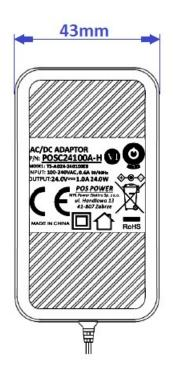
| WORKING ENVIRONMENT | |
|----------------------------------|---|
| Working Temperature | -5°C ÷ 40°C |
| Working Humidity | 5 ÷ 95% RH non-condensing |
| Storage Temperature and Humidity | -40°C ÷ 85°C, 5 ÷ 90% RH non-condensing |

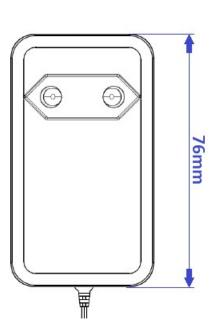
| SAFETY and EMC REGULATIONS | |
|----------------------------|--|
| Safety Standards | Compliance to EN 62368 |
| Withstand Voltage | IN/OUT: 3.6kVAC |
| Isolation Resistance | IN/OUT: 50MΩ/500VDC/25°C/70% |
| EMC Emission | Compliance to EN55032 |
| EMC Immunity | Compliance to EN61000-4-2, -3, -4, -5 |
| Harmonic Current | Compliance to EN61000-3-3; EN61000-3-2 |

| Wire: 24AWG*2C, length = 1500mm | Plug: 2.5/5.5mm center positive |
|--|---------------------------------|
| 103g / 69.4x 30.0 x 64.1mm (L x W x H) | |
| | , o |

MECHANICAL SPECIFICATION







POSC24100A-H-2555-WH series

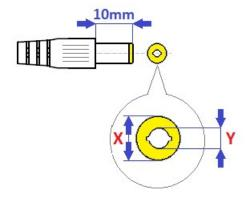


24V / 1A Wall mounted type AC/DC adaptor

MECHANICAL SPECIFICATION: DC wire and plug







| MODEL | DC PLUG | X [mm} | Y [mm] | Polarity |
|-------------------------|-----------|--------|--------|-----------------|
| POSC24100A-H-WH | 5.5x2.1mm | 5.5 | 2.1 | center positive |
| POSC24100A-H-2555-WH | 5.5x2.5mm | 5.5 | 2.5 | center positive |
| POSC24100A-H-1335-WH | 3.5x1.3mm | 3.5 | 1.3 | center positive |
| POSC24100A-H-1740-WH | 4.0x1.7mm | 4.0 | 1.7 | center positive |
| POSC24100A-H-1748-WH | 4.8x1.7mm | 4.8 | 1.7 | center positive |
| POSC24100A-H-CN-WH | 5.5x2.1mm | 5.5 | 2.1 | center negative |
| POSC24100A-H-2555-CN-WH | 5.5x2.5mm | 5.5 | 2.5 | center negative |
| POSC24100A-H-1335-CN-WH | 3.5x1.3mm | 3.5 | 1.3 | center negative |
| POSC24100A-H-1740-CN-WH | 4.0x1.7mm | 4.0 | 1.7 | center negative |
| POSC24100A-H-1748-CN-WH | 4.8x1.7mm | 4.8 | 1.7 | center negative |

^{1.} All parameters NOT specially mentioned are measured at 230VAC input, rated load and 25°C of ambient temperature.

^{2.} Ripple & noise are measured at 20MHz of bandwidth by using a 12" twisted pair-wire terminated with a $0.1\mu F$ i $47\mu F$ parallel capacitor.

Tolerance includes set up tolerance, line regulation and load regulation.
Setup and rise time is measured from 0 to 90% rated output voltage.

^{5.} Power supply is considered as component not indented to apply by end-user. Power supply meets safety and EMC standards however the final equipment with power supply must be re-quality to comply with EMC Directives.