POSC12200A-WH series

12V / 2A Wall mounted type AC/DC adaptor



- Universal AC input / Full range
- ErP step II / CEC level VI compliance
 - MTBF >100.000 h
- Protections: Overload / Short circuit / Over Voltage











ELECTRICAL SPECIFICATION

MODEL	POSC12200A-WH
OUTPUT	
Rated Voltage	12V
Rated Current	2A
Current Range	0 ÷ 2A
Rated Power	24W
Line Regulation	± 5%
Load Regulation	± 5%
Tolerance [3]	± 8%
Ripple & Noise (max.) [2]	200mV _{P-P}
Rise Time [4]	100ms / 230VAC at 10% to 90% load
Hold up Time (typ.)	3ms / 230VAC at full load

INPUT	
Voltage Range	90 ÷ 264VAC
Frequency Range	47 ÷ 63Hz
Efiiciency (typ.)	86.20% - Input115/230Vac / Average(25%+50%+75%+100%)/4
AC Current (typ.)	0.6A / 230VAC
No load Power Consumption (max.)	<0.10W

PROTECTIONS	
Overload	2.2A-4A
	Auto-recovery.
Short Circuit	Type: hiccup mode, auto-recovery.
Over Voltage	Type: auto-recovery.

POSC12200A-WH series



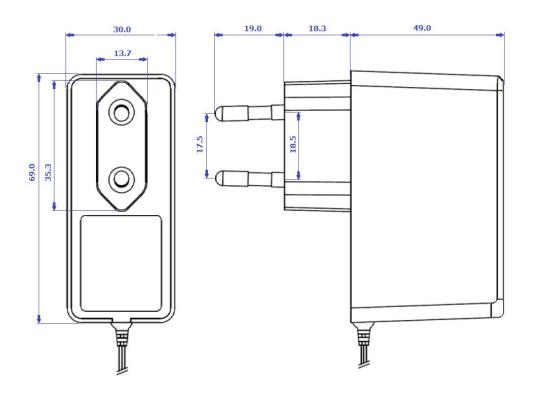
12V / 2A Wall mounted type AC/DC adaptor

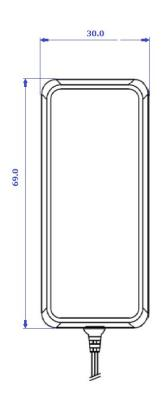
WORKING ENVIRONMENT	
Working Temperature	-5°C ÷ 40°C
Working Humidity	5 ÷ 95% RH non-condensing
Storage Temperature and Humidity	-40°C ÷ 85°C, 5 ÷ 90% RH non-condensing

SAFETY and EMC REGULATIONS	
Safety Standards	Compliance to EN 62368-1
Withstand Voltage	IN/OUT: 3.6kVAC
Isolation Resistance	IN/OUT: 50MΩ/500VDC/25°C/70%
EMC Emission	Compliance to EN55032
EMC Immunity	Compliance to EN61000-4-2, -3, -4, -5
Harmonic Current	Compliance to EN61000-3-3; EN61000-3-2

OTHERS		
DC wire and plug	Wire: 22AWG*2C, length = 1500mm	Plug: 2.1/5.5mm
Net Weight / Dimensions	103g / 69.4x 30.0 x 64.1mm (L x W x H)	

MECHANICAL SPECIFICATION



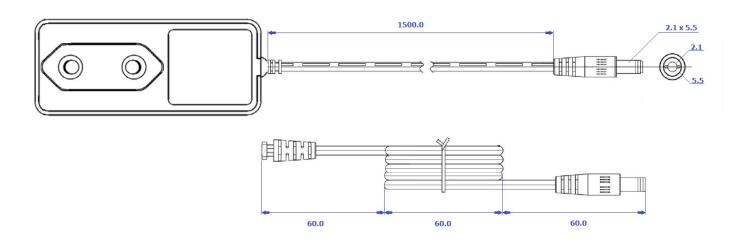


POSC12200A-WH series

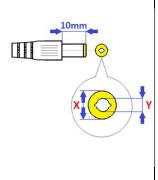


12V / 2A Wall mounted type AC/DC adaptor

MECHANICAL SPECIFICATION: DC wire and plug



MODEL	DC PLUG	X [mm}	Y [mm]	Polarity
POSC12200A-WH	5.5x2.1mm	5.5	2.1	center positive
POSC12200A-WH-2555	5.5x2.5mm	5.5	2.5	center positive
POSC12200A-WH-1335	3.5x1.3mm	3.5	1.3	center positive
POSC12200A-WH-1740	4.0x1.7mm	4.0	1.7	center positive
POSC12200A-WH-1748	4.8x1.7mm	4.8	1.7	center positive
POSC12200A-WH-CN	5.5x2.1mm	5.5	2.1	center negative
POSC12200A-WH-2555-CN	5.5x2.5mm	5.5	2.5	center negative
POSC12200A-WH-1335-CN	3.5x1.3mm	3.5	1.3	center negative
POSC12200A-WH-1740-CN	4.0x1.7mm	4.0	1.7	center negative
POSC12200A-WH-1748-CN	4.8x1.7mm	4.8	1.7	center negative



- 1. All parameters NOT specially mentioned are measured at 230VAC input, rated load and 25 °C of ambient temperature.
- 2. Ripple & noise are measured at 20MHz of bandwidth by using a 12" twisted pair-wire terminated with a $0.1\mu F$ i $47\mu F$ parallel capacitor.
- 3. Tolerance includes set up tolerance, line regulation and load regulation.
- 4. Setup and rise time is measured from 0 to 90% rated output voltage.
- 5. Power supply is considered as component not indented to apply by end-user. Power supply meets safety and EMC standards however the final equipment with power supply must be re-quality to comply with EMC Directives.