## **DIN100W24**

24V/100W Din Rail Power Supply



#### ■ Features:

- Constant voltage design
- European AC input range
- Protections: Short circuit / Overload / Over voltage / Over temperature
  - Cooling by free air convection
    - Isolation class II
  - Can be installed on DIN Rail TS-35/7 or 15
    - MTBF 200.000 h



### **ELECTRICAL SPECIFICATION**



MODEL	DIN100W24
OUTPUT	
Rated Voltage	24V
Rated Current	4.15A
Current Range	0 ÷ 4.15A
Rated Power	100W
No Output Voltage (max)	25.2V
Voltage Adjustment Range [6]	22 – 28V
Line Regulation	± 0.5%
Load Regulation	± 1%
Tolerance [3]	± 5%
Ripple & Noise (max.) [2]	200mV <sub>P-P</sub>
Setup,RiseTime [4]	400ms, 65ms / 230VAC at full load
Hold up Time (typ.)	30ms / 230VAC at full load

INPUT						
Voltage Range	180 ÷ 264\	/AC				
Frequency Range	47 ÷ 63Hz					
Inrush current (max.)	40A at 230	VAC cold start at	25°C			
Efficiency (typ.)	88.09% - A	verage (25%+50%	%+75%+100%)/4			
AC Current (typ.)	1.3A / 230	VAC				
Leakage current	<1.5mA at	50/60Hz 240VA0	CINPUT			
Max. No. Of PSU on Circuit Breaker	B10	B16	C10	C16	D10	D16
	5	8	5	8	11	17
No load Power Consumption (max.)	<0.5W					

# **DIN100W24**



24V/100W Din Rail Power Supply

PROTECTIONS	
Over Current	Range 120 ÷ 200%
	Type: hiccup mode. Recovers automatically after fault condition is removed.
Short Circuit	Type: hiccup mode. Recovers automatically after fault condition is removed.
Over Voltage	30 - 48V
	Type: hiccup mode. Recovers automatically after fault condition is removed.
OverTemperature	Range: NTC detect
	Type: shut down output voltage. Re-power on to recovery.

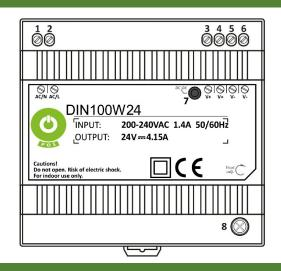
WORKING ENVIRONMENT		
Working Temperature	-20°C $\div$ +50°C, ambient derate each output at 4.0% per degree from 50°C to 60°C	
Operating humidity	5 ÷ 95% RH (non-condensing)	
Storage Temperature and Humidity	-40°C ÷ +85°C, 5 ÷ 95% RH (non-condensing)	

SAFETY and EMC REGULATIONS	
Safety Standards	Compliance to EN 62368-1
Withstand Voltage	IN/OUT: 3kVAC, IN/GND: 2kVAC, OUT/GND: 0.5kVAC
EMC Emission	Compliance to EN55032
EMC Immunity	Compliance to EN55035
Harmonic Current	Compliance to EN61000-3-2; EN61000-3-3

OTHERS	
Dimensions	100 x 93 x 56mm (L x W x H)
Weight and Packing	329g; 30pcs./box; weight box and dimensions: 10.3kg; 33.5 x 23.6 x 35.2 cm

### MECHANICAL SPECIFICATION

PIN ASSIGNMENT		
NO.	Assignment	
1	Input: AC/N	
2	Input: AC/L	
3,4	Output: Uouт +	
5,6	Output: Uouт -	
7	LED indication for power on	
8	Uоит <b>adjustment</b>	

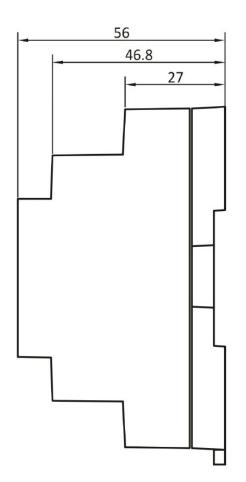


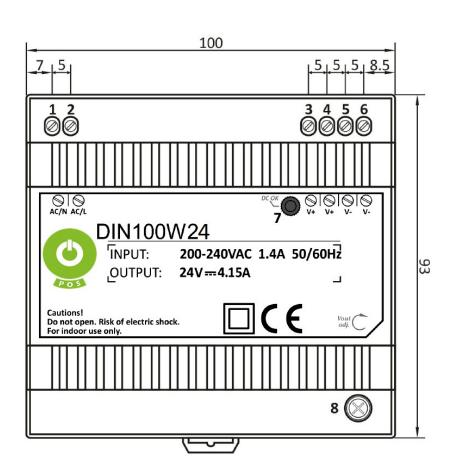
### **DIN100W24**

24V/100W Din Rail Power Supply



#### **MECHANICAL SPECIFICATION:**





- 1. All parameters NOT specially mentioned are measured at 230VAC input, rated load and 25°C of ambient temperature.
- 2. Ripple & noise are measured at 20MHz of bandwidth by using a 12" twisted pair-wire terminated with a 0.1µF i 47µF parallel capacitor.
- 3. Tolerance includes set up tolerance, line regulation and load regulation.
- 4. Setup and rise time is measured from 0 to 90% rated output voltage.
- 5. Power supply is considered as component not indented to apply by end-user. Power supply meets safety and EMC standards however the final equipment with power supply must be re-quality to comply with EMC Directives.
- 6. By built-in potentiometer.