DIN100W12

12V/100W Din Rail Power Supply



■ Features:

- Constant voltage design
- European AC input range
- Protections: Short circuit / Overload / Over voltage / Over temperature
 - Cooling by free air convection
 - Isolation class II
 - Can be installed on DIN Rail TS-35/7 or 15
 - MTBF 200.000 h



ELECTRICAL SPECIFICATION



MODEL	DIN100W12
OUTPUT	
Rated Voltage	12V
Rated Current	8.3A
Current Range	0 ÷ 8.3A
Rated Power	100W
No Output Voltage (max)	12.6V
Voltage Adjustment Range [6]	10.7 – 13.5V
Line Regulation	± 0.5%
Load Regulation	± 1%
Tolerance [3]	± 5%
Ripple & Noise (max.) [2]	150mV _{P-P}
Setup,Rise Time [4]	max. 400ms, max. 30ms / 230VAC at full load
Hold up Time (typ.)	50ms at full load and 230VAC nominal line

INPUT						
Voltage Range	180 ÷ 264\	VAC				
Frequency Range	47 ÷ 63Hz					
Inrush current (max.)	40A at 230	VAC cold start at	25°C			
Efficiency (typ.)	86.93% - A	verage (25%+50%	%+75%+100%)/4			
AC Current (typ.)	1.3A / 230	VAC				
Leakage current	<1.5mA at 50/60Hz 240VAC INPUT					
Max. No. Of PSU on Circuit	B10	B16	C10	C16	D10	D16
Breaker	5	8	5	8	11	17
No load Power Consumption (max.)	<0.5W	_			_	·

DIN100W12



12V/100W Din Rail Power Supply

PROTECTIONS	
Over Current	Range 120 ÷ 200%
	Type: hiccup mode. Recovers automatically after fault condition is removed.
Short Circuit	Type: hiccup mode. Recovers automatically after fault condition is removed.
Over Voltage	16 - 24V
	Type: hiccup mode. Recovers automatically after fault condition is removed.
OverTemperature	Range: NTC detect
	Type: shut down output voltage. Re-power on to recovery.

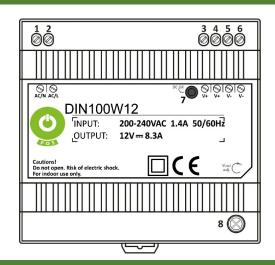
WORKING ENVIRONMENT	
Working Temperature	-20°C \div +50°C, ambient derate each output at 4.0% per degree from 50°C to 60°C
Operating humidity	5 ÷ 95% RH (non-condensing)
Storage Temperature and Humidity	-40°C ÷ +85°C, 5 ÷ 95% RH (non-condensing)

SAFETY and EMC REGULATIONS	
Safety Standards	Compliance to EN 62368-1
Withstand Voltage	IN/OUT: 3kVAC, IN/GND: 2kVAC, OUT/GND: 0.5kVAC
EMC Emission	Compliance to EN55032
EMC Immunity	Compliance to EN55035
Harmonic Current	Compliance to EN61000-3-2; EN61000-3-3

OTHERS		
Dimensions	100 x 93 x 56mm (L x W x H)	
Weight and Packing	329g; 30pcs./box; weight box and dimensions: 10.3kg; 33.5 x 23.6 x 35.2 cm	

MECHANICAL SPECIFICATION

PIN ASSIGNMENT	
NO.	Assignment
1	Input: AC/N
2	Input: AC/L
3,4	Output: Uouт +
5,6	Output: Uоит -
7	LED indication for power on
8	Uоит adjustment
	<u> </u>

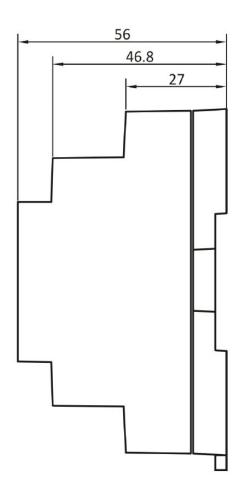


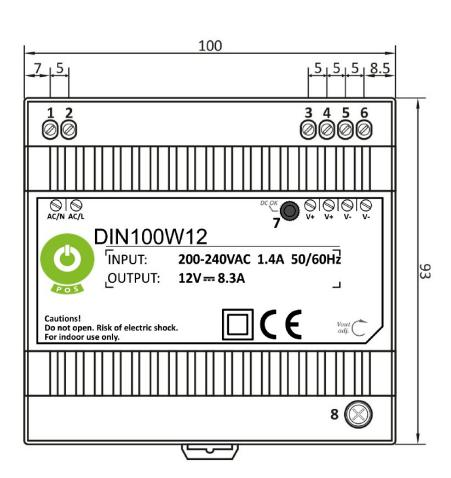
DIN100W12

12V/100W Din Rail Power Supply



MECHANICAL SPECIFICATION:





- $1. \ \textit{All parameters NOT specially mentioned are measured at 230 VAC input, rated load and 25 ^{\circ}\textit{C of ambient temperature}.}$
- 2. Ripple & noise are measured at 20MHz of bandwidth by using a 12" twisted pair-wire terminated with a $0.1\mu F$ i $47\mu F$ parallel capacitor.
- 3. Tolerance includes set up tolerance, line regulation and load regulation.
- 4. Setup and rise time is measured from 0 to 90% rated output voltage.
- 5. Power supply is considered as component not indented to apply by end-user. Power supply meets safety and EMC standards however the final equipment with power supply must be re-quality to comply with EMC Directives.