



Features:

- Universal AC input / Full range(up to 277VAC)
- Protections:Short circuit/Over current/Over voltage/Over temperature
- · Cooling by free air convection
- Built-in constant current limiting circuit with adjustable OCP level
- · Fully isolated plastic case
- · Built-in active PFC function
- IP64 design for indoor or outdoor installations
- · Small and compact size
- 100% full load burn-in test
- · High reliability, low cost
- · Suitable for Damp / wet locations
- · Suitable for LED lighting and moving sign applications
- · 2 years warranty

SPECIFICATION

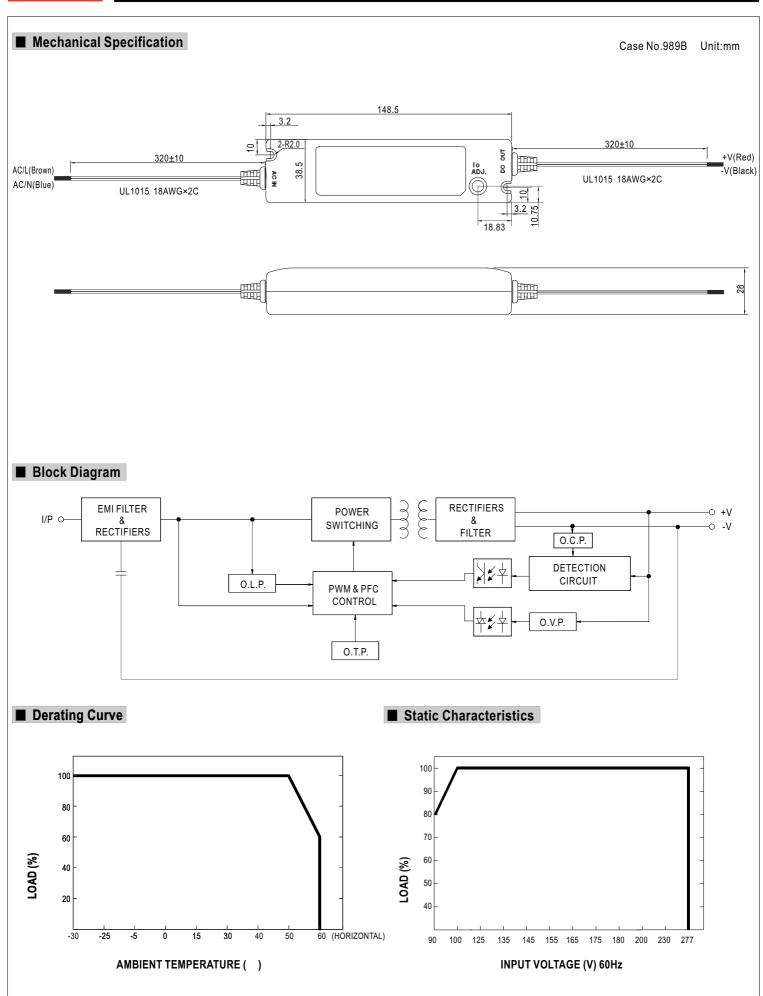
□ ⊕ ⊕ √F √110 M M SELV IP64 CBCECEC A GRAPH A

| MODEL | | PLN-20-12 | PLN-20-18 | PLN-20-24 | PLN-20-36 | PLN-20-48 | |
|-------------|--|---|-------------------------------------|-----------|-----------|-----------|--|
| | DC VOLTAGE | 12V | 18V | 24V | 36V | 48V | |
| ОИТРИТ | LED OPERATION VOLTAGE Note.5 | 9 ~ 12V | 13.5 ~ 18V | 18 ~ 24V | 27 ~ 36V | 36 ~ 48V | |
| | RATED CURRENT | 1.6A | 1.1A | 0.8A | 0.55A | 0.42A | |
| | CURRENT RANGE | 0 ~ 1.6A | 0 ~ 1.1A | 0 ~ 0.8A | 0 ~ 0.55A | 0 ~ 0.42A | |
| | CURRENT ADJ. RANGE | 75% ~ 100% | | | | | |
| | RATED POWER | 19.2W | 19.8W | 19.2W | 19.8W | 20.2W | |
| | RIPPLE & NOISE (max.) Note.2 | 2.5Vp-p | 3.0Vp-p | 3.0Vp-p | 3.0Vp-p | 3.8Vp-p | |
| | VOLTAGE TOLERANCE Note.3 | ±10% | | | | | |
| | LINE REGULATION | ±3.0% | | | | | |
| | LOAD REGULATION | ±10% | | | | | |
| | SETUP TIME | 2300ms / 230VAC 3000ms / 115VAC at full load | | | | | |
| INPUT | VOLTAGE RANGE Note.4 | 90 ~ 277VAC 127~392VDC | | | | | |
| | FREQUENCY RANGE | 47 ~ 63Hz | | | | | |
| | POWER FACTOR | PF = 0.9 at 75~100% load, 115VAC/230VAC;PF = 0.9 at 85~100% load 277VAC (Please refer to "Power Factor Characteristic" curve) | | | | | |
| | EFFICIENCY(Typ.) | 80% | 81% | 82% | 83% | 83.5% | |
| | AC CURRENT | 0.4A/115VAC 0.2A/230VAC 0.15A/277VAC | | | | | |
| | INRUSH CURRENT(max.) | 40A/230VAC | | | | | |
| | LEAKAGE CURRENT | 0.5mA / 240VAC | | | | | |
| PROTECTION | OVER CURRENT Note.5 | 95 ~ 110% | | | | | |
| | | Protection type: Constant current limiting, recovers automatically after fault condition is removed | | | | | |
| | SHORT CIRCUIT | Hiccup mode, recovers automatically after fault condition is removed. | | | | | |
| | OVER VOLTAGE | 14 ~ 16V | 19 ~ 22V | 27 ~ 34V | 41 ~ 46V | 54 ~ 60V | |
| | | Protection type : Shut off o/p voltage, clamping by zener diode | | | | | |
| | OVER TEMPERATURE | 110°C±10°C (TSW1) | | | | | |
| | | Protection type: Shut down o/p voltage, recovers automatically after temperature goes down | | | | | |
| ENVIRONMENT | WORKING TEMP. | -30 ~ +60°C (Refer to "Derating Curve") | | | | | |
| | WORKING HUMIDITY | 20 ~ 90% RH non-condensing | | | | | |
| | STORAGE TEMP., HUMIDITY | -40 ~ +80°C, 10 ~ 95% RH | | | | | |
| | TEMP. COEFFICIENT | ±0.06%/°C (0 ~ 50°C) | | | | | |
| | VIBRATION | 10 ~ 500Hz, 2G 10min./1cycle, period for 60min. each along X, Y, Z axes | | | | | |
| | SAFETY STANDARDS | IEC61347-1, IEC61347-2-13, TUV EN61347-1, EN61347-2-13, UL8750, J61347-1, J61347-2-13, IP64 approved | | | | | |
| | WITHSTAND VOLTAGE | I/P-O/P:3.75KVAC | | | | | |
| SAFETY & | ISOLATION RESISTANCE | I/P-O/P:100M Ohms/500VDC / 25°C/ 70%RH | | | | | |
| EMC | EMC EMISSION | Compliance to EN55015,EN61000-3-2 Class C(≡75% load);EN61000-3-3 | | | | | |
| | EMC IMMUNITY | Compliance to EN61000-4-2,3,4,5,6,8,11;EN61547, light industry level, criteria A | | | | | |
| OTHERS | MTBF | 643.6Khrs min. MIL-H | 643.6Khrs min. MIL-HDBK-217F (25°C) | | | | |
| | DIMENSION | 148.5*38.5*28mm (L*W*H) | | | | | |
| | PACKING | 0.18Kg; 60pcs/12.8Kg/0.9 | 9CUFT | | | | |
| | 1. All parameters NOT appointly mantiaged are massured at 220VAC input, rated lead and 25°C of ambient temporature | | | | | | |

NOTE

- 1. All parameters NOT specially mentioned are measured at 230VAC input, rated load and 25°C of ambient temperature.
- 2. Ripple & noise are measured at 20MHz of bandwidth by using a 12" twisted pair-wire terminated with a 0.1uf & 47uf parallel capacitor.
- 3. Tolerance : includes set up tolerance, line regulation and load regulation.
- 4. Derating may be needed under low input voltage, please check the static characteristic for more details.
- 5. Constant current operation region is within 75% ~100% rated output voltage. This is the suitable operation region for LED related applications, but please reconfirm special electrical requirements for some specific system design.
- 6. The power supply is considered as a component that will be operated in combination with final equipment. Since EMC performance will be affected by the complete installation, the final equipment manufacturers must re-qualify EMC Directive on the complete installation again.
- 7. Direct connecting to LEDs is suggested, but is not suitable for using additional drivers.

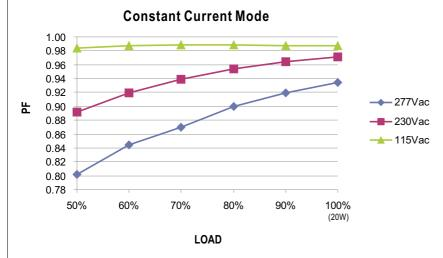






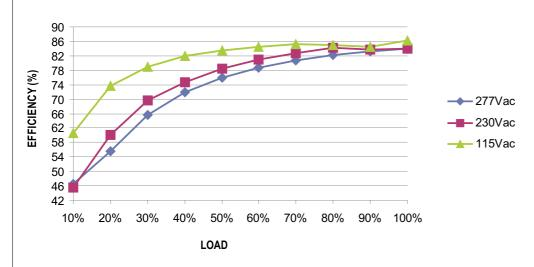
■ Power Factor Characteristic

Power factor will be higher than 0.9 when output loading is 75% or higher.



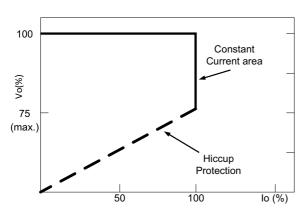
■ EFFICIENCY vs LOAD (48V Model)

PLN-20 series possess superior working efficiency that up to 83.5% can be reached in field applications.



■ DRIVING METHODS OF LED MODULE

This LED power supply is suggested to work in constant current mode area (CC) to drive the LEDs.



Typical LED power supply I-V curve