



Lite-on Technology Corp. www.liteon.com



## LIGHT LED LTW-5630AZLHxx Series

## 1. Description

The LiteON 5630 Product series is a wide beam angle standard-dimension package, combining the lifetime and reliability advantages of Light Emitting Diodes with the brightness of conventional lighting. It gives you total design freedom and unmatched brightness, creating a new opportunities for solid state lighting to displace conventional lighting technologies.

#### **1.1 Features**

- Package in 8mm tape on 7" diameter reels.
- Compatible with automatic placement equipment.
- Compatible with infrared and vapor phase reflow solder process.
- EIA STD package.
- I.C. compatible.
- Meet green product and Pb-free(According to RoHS)

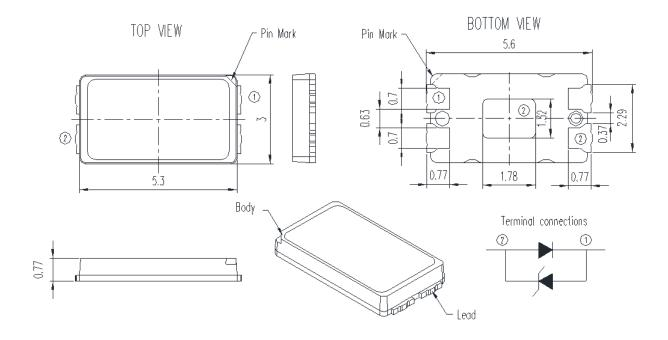
#### **1.2 Available Part Numbers**

ССТ	Part Number
6500K	LTW-5630AZLH65
5700K	LTW-5630AZLH57
5000K	LTW-5630AZLH50
4000K	LTW-5630AZLH40
3500K	LTW-5630AZLH35
3000K	LTW-5630AZLH30
2700K	LTW-5630AZLH27



## LIGHT LED LTW-5630AZLHxx Series

## 2. Outline Dimensions



Part No.	Lens Color	Source Color
LTW-5630AZLH65		
LTW-5630AZLH57		
LTW-5630AZLH50		
LTW-5630AZLH40	Orange	InGaN Blue
LTW-5630AZLH35		
LTW-5630AZLH30		
LTW-5630AZLH27		

#### Notes:

- 1. All dimensions are in millimeters.
- 2. Tolerance is  $\pm 0.2$  mm (.008") unless otherwise noted.



## LIGHT LED LTW-5630AZLHxx Series

## 3. Absolute Maximum Ratings at Ta=25°C

Parameter	Symbol	Rating	Unit
Power Dissipation	Po	700	mW
Continuous Forward Current	l <sub>F</sub>	200	mA
Pulse Forward Current	I <sub>FP</sub>	400	mA
Operating Temperature Range	T <sub>opr</sub>	-40 ~ +85	°C
Pulse Forward Current Storage Temperature Range	T <sub>stg</sub>	-40 ~ +100	°C
Junction Temperature	Tj	≦120	°C

#### Notes :

- 1. 1/10 duty cycle, Pulse width  $\leq$ 10  $\mu$  s.
- 2. Forbid to operating at reverse voltage condition for long.
- 3. It is recommended to follow de-rating curve to use maximum rating to ensure LED can operated normally.



## LIGHT LED LTW-5630AZLHxx Series

## 4. Electro-Optical Characteristics

#### 4.1 Typical Performance

Parameter	Symbol				Va	lues				Unit	Test Condition
Correlated Color Temp.	ССТ	Тур.	2700	3000	3500	4000	5000	5700	6500	K	
Chromoticity Coordinates	х	Тур.	0.458	0.434	0.408	0.382	0.345	0.329	0.312		
Chromaticity Coordinates	у	Тур.	0.410	0.403	0.392	0.380	0.355	0.342	0.328	-	
		Min	28.0	28.5	29.0	29.5	30.0	29.5	29.0		
Luminous Flux <sup>1</sup>	Φν	Тур.	31.9	32.6	33.4	33.4	34.2	33.4	32.6	lm	
		Max.	34.5	35.0	35.5	36.0	36.5	36.0	35.5		
Optical Efficiency	η <sub>opt</sub>	Тур.	173	177	182	182	186	182	177	lm/W	1 6Em A
Color Rendering Index	CRI	Min.	. 80				-	<i>I</i> ⊧ = 65mA			
Viewing Angle	<b>2θ</b> <sub>1/2</sub>	Тур.	120 deg				deg				
		Min	Min 2.70								
Forward Voltage	VF	Тур.				2.83				V	
		Max.				3.10					
Thermal Resistance	R <sub>jt</sub>	Тур.				15				°C/W	
ESD-Withstand Voltage	Min	۸in 5K								V	

**Notes** 

- 1. Luminous flux is the total luminous flux output as measured with an integrating sphere.
- 2. Iv (flux  $\Phi_v$ ) classification code is marked on each packing bag.
- 3. The chromaticity coordinates (x, y) is derived from the 1931 CIE chromaticity diagram.
- 4. Caution in ESD:

Static Electricity and surge damages the LED. It is recommended using a wrist band or anti-electrostatic glove when handling the LED. All devices, equipment and machinery must be properly grounded.

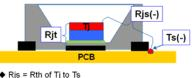
- 5. CAS140B is the test standard for the chromaticity coordinates (x, y) &  $\Phi_{v}$ .
- 6. The chromaticity coordinates (x, y) guarantee should be added +/- 0.007 tolerances
- 7. CRI measurement allowance is ±5, R9 of all CCT is >0.
- 8. The thermal resistance is defined

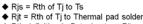
as the figure, R<sub>it</sub> is the R<sub>th</sub> from T<sub>i</sub> to thermal pad solder:

Reference for thermal resistance:

Using 2.5x 2.5x 0.17 cm aluminum MCPCB,

R<sub>it</sub>=15°C/W, R<sub>is</sub>=19 °C/W





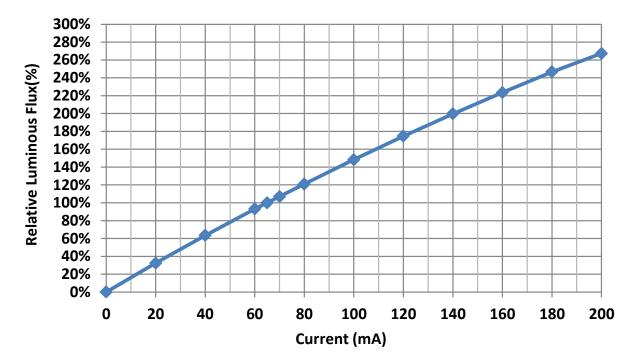
- Rth definition in Datasheet = Rjt ♦ Rjt < Rjc</li>
  ♦ Tj = Rjs\*W+Ts



## LIGHT LED LTW-5630AZLHxx Series

Current	VF				Lumen (Im)	)		
(mA)	(V)	2700K	3000K	3500K	4000K	5000K	5700K	6500K
20	2.64	10.3	10.6	10.9	10.9	11.2	10.9	10.6
40	2.73	20.1	20.7	21.3	21.3	21.9	21.3	20.7
60	2.81	29.6	30.4	31.3	31.3	32.1	31.3	30.4
65	2.83	31.6	32.5	33.4	33.4	34.3	33.4	32.5
70	2.85	33.9	34.9	35.9	35.9	36.8	35.9	34.9
80	2.88	38.3	39.4	40.5	40.5	41.5	40.5	39.4
100	2.94	47.1	48.5	49.8	49.8	51.1	49.8	48.5
120	3.01	55.4	57.1	58.6	58.6	60.2	58.6	57.1
140	3.06	63.3	65.2	66.9	66.9	68.7	66.9	65.2
160	3.12	71.1	73.2	75.2	75.2	77.2	75.2	73.2
180	3.18	78.1	80.4	82.6	82.6	84.8	82.6	80.4
200	3.24	84.7	87.2	89.6	89.6	91.9	89.6	87.2

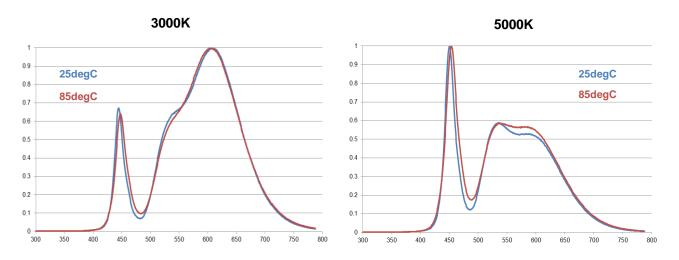
#### 4.2 Forward Current vs. Lumen and Voltage



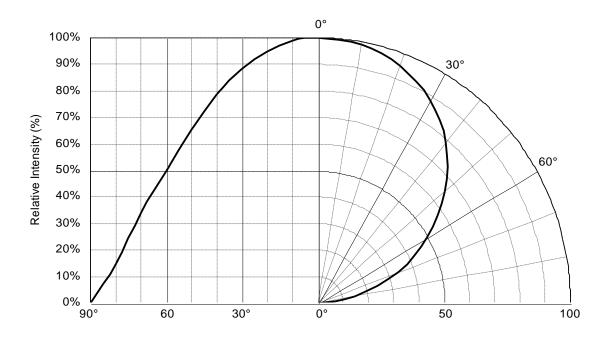


## LIGHT LED LTW-5630AZLHxx Series

#### 4.3 Relative Spectral Power Distribution at Typical Current



#### 4.4 Radiation Characteristics

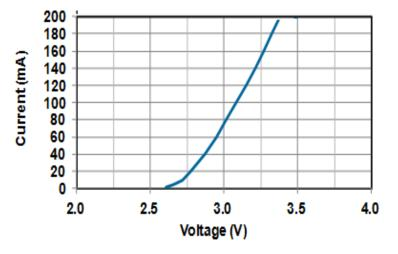




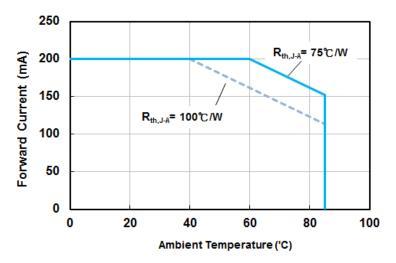


## LIGHT LED LTW-5630AZLHxx Series

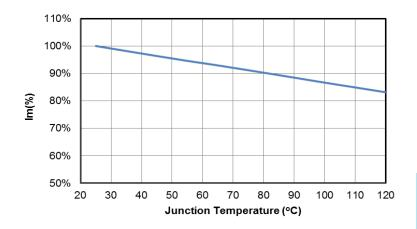
#### 4.5 Forward Current vs. Forward Voltage



#### 4.6 Forward Current Derating Curve vs. Ambient Temperature





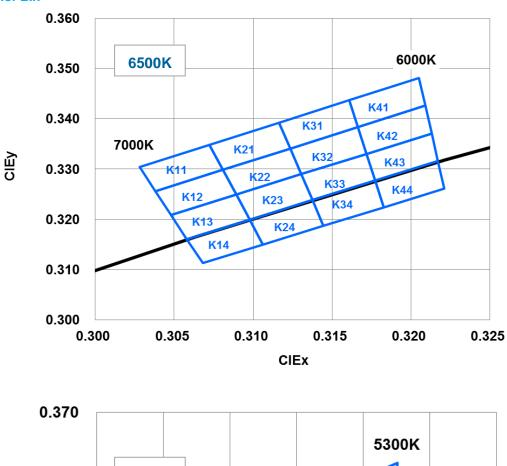


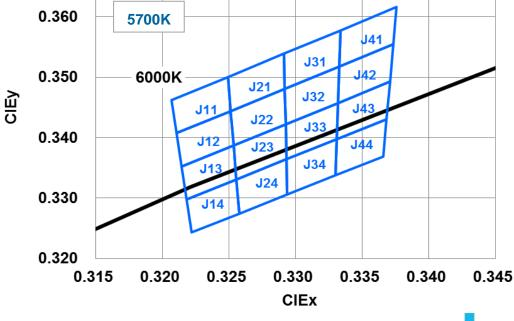


## LIGHT LED LTW-5630AZLHxx Series

## **5. Binning Definition**

5.1 Color Bin

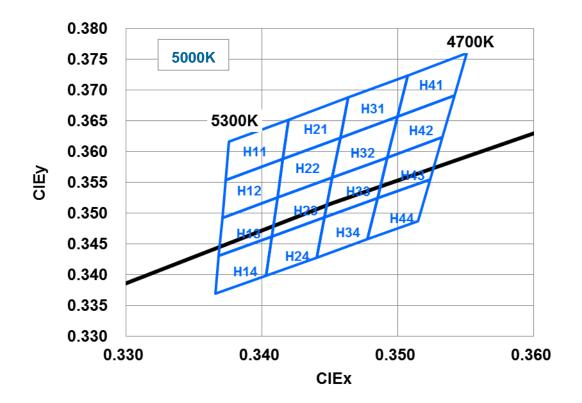


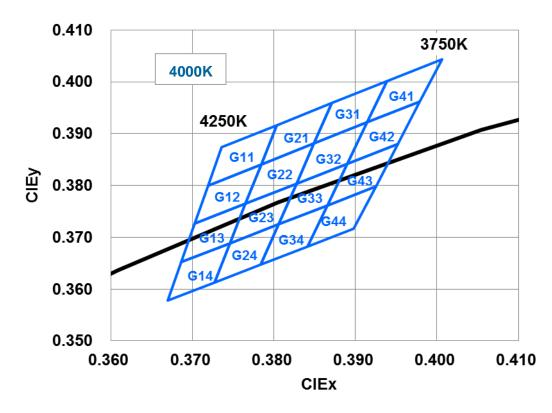


Part No. BNS-OD



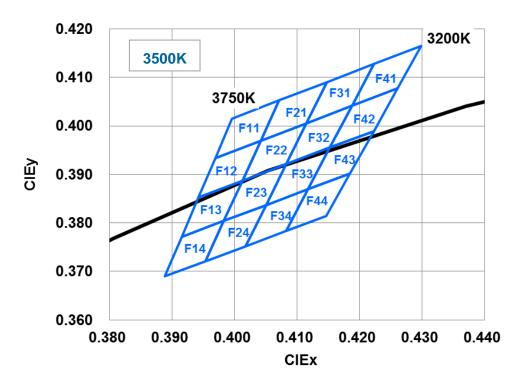
## LIGHT LED LTW-5630AZLHxx Series

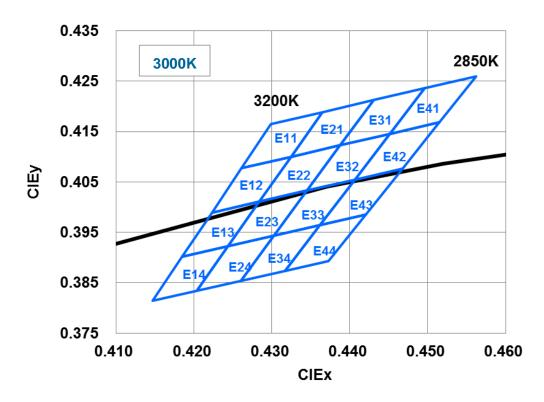






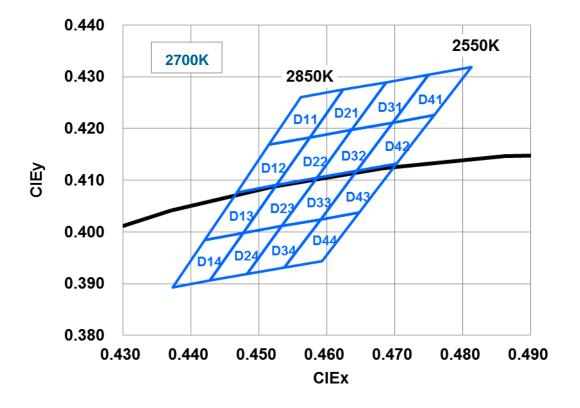
## LIGHT LED LTW-5630AZLHxx Series







## LIGHT LED LTW-5630AZLHxx Series







## LIGHT LED LTW-5630AZLHxx Series

#### 5.2 Color Rank

						6	500K (IF	= 65 n	٦A)						
Rank	-	x	у	Rank	-	x	у	Rank	-	x	у	Rank	-	x	У
	1	0.3028	0.3304		1	0.3072	0.3348		1	0.3117	0.3393		1	0.3161	0.3437
	2	0.3038	0.3256		2	0.3081	0.3299		2	0.3124	0.3341		2	0.3166	0.3384
K11	3	0.3081	0.3299	K21	3	0.3124	0.3341	K31	3	0.3166	0.3384	K41	3	0.3209	0.3426
	4	0.3072	0.3348		4	0.3117	0.3393		4	0.3161	0.3437		4	0.3205	0.3481
	1	0.3028	0.3304		1	0.3072	0.3348		1	0.3117	0.3393		1	0.3161	0.3437
	1	0.3038	0.3256		1	0.3081	0.3299		1	0.3124	0.3341		1	0.3166	0.3384
	2	0.3048	0.3209		2	0.3089	0.3249		2	0.3131	0.329		2	0.3172	0.333
K12	3	0.3089	0.3249	K22	3	0.3131	0.329	K32	3	0.3172	0.333	K42	3	0.3213	0.3371
	4	0.3081	0.3299		4	0.3124	0.3341		4	0.3166	0.3384		4	0.3209	0.3426
	1	0.3038	0.3256		1	0.3081	0.3299		1	0.3124	0.3341		1	0.3166	0.3384
	1	0.3048	0.3209		1	0.3089	0.3249		1	0.3131	0.329		1	0.3172	0.333
	2	0.3058	0.3161		2	0.3098	0.32		2	0.3138	0.3238		2	0.3177	0.3277
K13	3	0.3098	0.32	K23	3	0.3138	0.3238	K33	3	0.3177	0.3277	K43	3	0.3217	0.3316
	4	0.3089	0.3249		4	0.3131	0.329		4	0.3172	0.333		4	0.3213	0.3371
	1	0.3048	0.3209		1	0.3089	0.3249		1	0.3131	0.329		1	0.3172	0.333
	1	0.3058	0.3161		1	0.3098	0.32		1	0.3138	0.3238		1	0.3177	0.3277
	2	0.3068	0.3113		2	0.3106	0.315		2	0.3145	0.3187		2	0.3183	0.3224
K14	3	0.3106	0.315	K24 3	3	0.3145	0.3187	K34	3	0.3183	0.3224	K44	3	0.3221	0.3261
	4	0.3098	0.32		4	0.3138	0.3238		4	0.3177	0.3277		4	0.3217	0.3316
	1	0.3058	0.3161		4	0.3098	0.32		1	0.3138	0.3238		1	0.3177	0.3277

Toleranc	e on ead	ch Hue	bin (x,y) is	s +/- 0.007.
	57001/ UF		4.5	

	5700K (IF = 65 mA)														
Rank	-	x	у	Rank	-	x	у	Rank	-	x	у	Rank	-	x	у
	1	0.3207	0.3462		1	0.3249	0.3501		1	0.3292	0.3539		1	0.3334	0.3578
	2	0.3211	0.3407		2	0.3251	0.3444		2	0.3292	0.3481		2	0.3333	0.3518
J11	3	0.3251	0.3444	J21	3	0.3292	0.3481	J31	3	0.3333	0.3518	J41	3	0.3374	0.3554
	4	0.3249	0.3501		4	0.3292	0.3539		4	0.3334	0.3578		4	0.3376	0.3616
	1	0.3207	0.3462		1	0.3249	0.3501		1	0.3292	0.3539		1	0.3334	0.3578
	1	0.3211	0.3407		1	0.3251	0.3444		1	0.3292	0.3481		1	0.3333	0.3518
	2	0.3215	0.3353		2	0.3254	0.3388		2	0.3293	0.3423		2	0.3332	0.3458
J12	3	0.3254	0.3388	J22	3	0.3293	0.3423	J32	3	0.3332	0.3458	J42	3	0.3371	0.3493
	4	0.3251	0.3444		4	0.3292	0.3481		4	0.3333	0.3518		4	0.3374	0.3554
	1	0.3211	0.3407		1	0.3251	0.3444		1	0.3292	0.3481		1	0.3333	0.3518
	1	0.3215	0.3353		1	0.3254	0.3388		1	0.3293	0.3423		1	0.3332	0.3458
	2	0.3218	0.3298		2	0.3256	0.3331		2	0.3293	0.3364		2	0.3331	0.3398
J13	3	0.3256	0.3331	J23	3	0.3293	0.3364	J33	3	0.3331	0.3398	J43	3	0.3369	0.3431
	4	0.3254	0.3388		4	0.3293	0.3423		4	0.3332	0.3458		4	0.3371	0.3493
	1	0.3215	0.3353		1	0.3254	0.3388		1	0.3293	0.3423		1	0.3332	0.3458
	1	0.3218	0.3298		1	0.3256	0.3331		1	0.3293	0.3364		1	0.3331	0.3398
	2	0.3222	0.3243		2	0.3258	0.3275		2	0.3294	0.3306		2	0.333	0.3338
J14	3	0.3258	0.3275	J24	3	0.3294	0.3306	J34	3	0.333	0.3338	J44	3	0.3366	0.3369
	4	0.3256	0.3331		4	0.3293	0.3364		4	0.3331	0.3398		4	0.3369	0.3431
	1	0.3218	0.3298		1	0.3256	0.3331		1	0.3293	0.3364		1	0.3331	0.3398

Tolerance on each Hue bin (x,y) is +/- 0.007.

## LIGHT LED LTW-5630AZLHxx Series

	-							CE	- ^ >						
						:	5000K (IF		nA)						
Rank	-	x	У	Rank	-	x	У	Rank	-	x	У	Rank	-	x	У
	1	0.3376	0.3616		1	0.342	0.3652		1	0.3464	0.3688		1	0.3507	0.3724
	2	0.3374	0.3554		2	0.3416	0.3589		2	0.3458	0.3623		2	0.35	0.3657
H11	3	0.3416	0.3589	H21	3	0.3458	0.3623	H31	3	0.35	0.3657	H41	3	0.3542	0.3692
	4	0.342	0.3652		4	0.3464	0.3688		4	0.3507	0.3724		4	0.3551	0.376
	1	0.3376	0.3616		1	0.342	0.3652		1	0.3464	0.3688		1	0.3507	0.3724
	1	0.3374	0.3554		1	0.3416	0.3589		1	0.3458	0.3623		1	0.35	0.3657
	2	0.3371	0.3493		2	0.3412	0.3525		2	0.3452	0.3558		2	0.3493	0.3591
H12	3	0.3412	0.3525	H22	3	0.3452	0.3558	H32	3	0.3493	0.3591	H42	3	0.3533	0.3624
	4	0.3416	0.3589		4	0.3458	0.3623		4	0.35	0.3657		4	0.3542	0.3692
	1	0.3374	0.3554		1	0.3416	0.3589		1	0.3458	0.3623		1	0.35	0.3657
	1	0.3371	0.3493		1	0.3412	0.3525		1	0.3452	0.3558		1	0.3493	0.3591
	2	0.3369	0.3431		2	0.3407	0.3462		2	0.3446	0.3493		2	0.3485	0.3524
H13	3	0.3407	0.3462	H23	3	0.3446	0.3493	H33	3	0.3485	0.3524	H43	3	0.3524	0.3555
	4	0.3412	0.3525		4	0.3452	0.3558		4	0.3493	0.3591		4	0.3533	0.3624
	1	0.3371	0.3493		1	0.3412	0.3525		1	0.3452	0.3558		1	0.3493	0.3591
	1	0.3369	0.3431		1	0.3407	0.3462		1	0.3446	0.3493		1	0.3485	0.3524
	2	0.3366	0.3369		2	0.3403	0.3399		2	0.3441	0.3428		2	0.3478	0.3458
H14	3	0.3403	0.3399	H24	3	0.3441	0.3428	H34	3	0.3478	0.3458	H44	3	0.3515	0.3487
	4	0.3407	0.3462		4	0.3446	0.3493		4	0.3485	0.3524		4	0.3524	0.3555
	1	0.3369	0.3431		1	0.3407	0.3462		1	0.3446	0.3493		1	0.3485	0.3524

	4000K (IF = 65 mA)														
Rank	-	x	у	Rank	-	x	у	Rank	-	x	у	Rank	-	x	у
	1	0.3736	0.3874		1	0.3804	0.3917		1	0.3871	0.3959		1	0.3939	0.4002
	2	0.372	0.38		2	0.3784	0.3841		2	0.3849	0.3881		2	0.3914	0.3922
G11	3	0.3784	0.3841	G21	3	0.3849	0.3881	G31	3	0.3914	0.3922	G41	3	0.3979	0.3962
	4	0.3804	0.3917		4	0.3871	0.3959		4	0.3939	0.4002		4	0.4006	0.4044
	1	0.3736	0.3874		1	0.3804	0.3917		1	0.3871	0.3959		1	0.3939	0.4002
	1	0.372	0.38		1	0.3784	0.3841		1	0.3849	0.3881		1	0.3914	0.3922
	2	0.3703	0.3726		2	0.3765	0.3765		2	0.3828	0.3803		2	0.389	0.3842
G12	3	0.3765	0.3765	G22	3	0.3828	0.3803	G32	3	0.389	0.3842	G42	3	0.3952	0.388
	4	0.3784	0.3841		4	0.3849	0.3881		4	0.3914	0.3922		4	0.3979	0.3962
	1	0.372	0.38		1	0.3784	0.3841		1	0.3849	0.3881		1	0.3914	0.3922
	1	0.3703	0.3726		1	0.3765	0.3765		1	0.3828	0.3803		1	0.389	0.3842
	2	0.3687	0.3652		2	0.3746	0.3689		2	0.3806	0.3725		2	0.3865	0.3762
G13	3	0.3746	0.3689	G23	3	0.3806	0.3725	G33	3	0.3865	0.3762	G43	3	0.3925	0.3798
	4	0.3765	0.3765		4	0.3828	0.3803		4	0.389	0.3842		4	0.3952	0.388
	1	0.3703	0.3726		1	0.3765	0.3765		1	0.3828	0.3803		1	0.389	0.3842
	1	0.3687	0.3652		1	0.3746	0.3689		1	0.3806	0.3725		1	0.3865	0.3762
	2	0.367	0.3578		2	0.3727	0.3613		2	0.3784	0.3647		2	0.3841	0.3682
G14	3	0.3727	0.3613	G24 3	3	0.3784	0.3647	G34	3	0.3841	0.3682	G44	3	0.3898	0.3716
	4	0.3746	0.3689		4	0.3806	0.3725		4	0.3865	0.3762		4	0.3925	0.3798
	1	0.3687	0.3652		1	0.3746	0.3689		1	0.3806	0.3725		1	0.3865	0.3762

Tolerance on each Hue bin (x,y) is +/- 0.007.





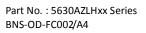
## LIGHT LED LTW-5630AZLHxx Series

						3	3500K (IF	= 65 n	'nA)						
Rank	-	x	у	Rank	-	x	у	Rank	-	x	у	Rank	-	x	у
	1	0.3996	0.4015		1	0.4072	0.4053		1	0.4148	0.409		1	0.4223	0.4128
	2	0.3969	0.3934		2	0.4042	0.397		2	0.4115	0.4006		2	0.4188	0.4041
F11	3	0.4042	0.397	F21	3	0.4115	0.4006	F31	3	0.4188	0.4041	F41	3	0.4261	0.4077
	4	0.4072	0.4053		4	0.4148	0.409		4	0.4223	0.4128		4	0.4299	0.4165
	1	0.3996	0.4015		1	0.4072	0.4053		1	0.4148	0.409		1	0.4223	0.4128
	1	0.3969	0.3934		1	0.4042	0.397		1	0.4115	0.4006		1	0.4188	0.4041
	2	0.3943	0.3853		2	0.4013	0.3887		2	0.4083	0.3921		2	0.4153	0.3955
F12	3	0.4013	0.3887	F22	3	0.4083	0.3921	F32	3	0.4153	0.3955	F42	3	0.4223	0.399
	4	0.4042	0.397		4	0.4115	0.4006		4	0.4188	0.4041		4	0.4261	0.4077
	1	0.3969	0.3934		1	0.4042	0.397		1	0.4115	0.4006		1	0.4188	0.4041
	1	0.3943	0.3853		1	0.4013	0.3887		1	0.4083	0.3921		1	0.4153	0.3955
	2	0.3916	0.3771		2	0.3983	0.3804		2	0.405	0.3837		2	0.4118	0.3869
F13	3	0.3983	0.3804	F23	3	0.405	0.3837	F33	3	0.4118	0.3869	F43	3	0.4185	0.3902
	4	0.4013	0.3887		4	0.4083	0.3921		4	0.4153	0.3955		4	0.4223	0.399
	1	0.3943	0.3853		1	0.4013	0.3887		1	0.4083	0.3921		1	0.4153	0.3955
	1	0.3916	0.3771		1	0.3983	0.3804		1	0.405	0.3837		1	0.4118	0.3869
	2	0.3889	0.369	F24	2	0.3954	0.3721		2	0.4018	0.3752		2	0.4083	0.3783
F14	3	0.3954	0.3721		3	0.4018	0.3752	F34	3	0.4083	0.3783	F44	3	0.4147	0.3814
	4	0.3983	0.3804		4	0.405	0.3837		4	0.4118	0.3869		4	0.4185	0.3902
	1	0.3916	0.3771		1	0.3983	0.3804		1	0.405	0.3837		1	0.4118	0.3869

Tolerance on each Hue bin (x,y) is +/- 0.007.

	3000K (IF = 65 mA)														
Rank	-	x	у	Rank	-	x	у	Rank	-	x	у	Rank	-	x	у
	1	0.4299	0.4165		1	0.4365	0.4189		1	0.4431	0.4213		1	0.4496	0.4236
	2	0.4261	0.4077		2	0.4324	0.41		2	0.4388	0.4123		2	0.4451	0.4146
E11	3	0.4324	0.41	E21	3	0.4388	0.4123	E31	3	0.4451	0.4146	E41	3	0.4515	0.4168
	4	0.4365	0.4189		4	0.4431	0.4213		4	0.4496	0.4236		4	0.4562	0.426
	1	0.4299	0.4165		1	0.4365	0.4189		1	0.4431	0.4213		1	0.4496	0.4236
	1	0.4261	0.4077		1	0.4324	0.41		1	0.4388	0.4123		1	0.4451	0.4146
	2	0.4223	0.399		2	0.4284	0.4011		2	0.4345	0.4033		2	0.4406	0.4055
E12	3	0.4284	0.4011	E22	E22 3	0.4345	0.4033	E32	3	0.4406	0.4055	E42	3	0.4468	0.4077
	4	0.4324	0.41		4	0.4388	0.4123		4	0.4451	0.4146		4	0.4515	0.4168
	1	0.4261	0.4077		1	0.4324	0.41		1	0.4388	0.4123		1	0.4451	0.4146
	1	0.4223	0.399		1	0.4284	0.4011		1	0.4345	0.4033		1	0.4406	0.4055
	2	0.4185	0.3902		2	0.4244	0.3923		2	0.4303	0.3943		2	0.4361	0.3964
E13	3	0.4244	0.3923	E23	3	0.4303	0.3943	E33	3	0.4361	0.3964	E43	3	0.442	0.3985
	4	0.4284	0.4011		4	0.4345	0.4033		4	0.4406	0.4055		4	0.4468	0.4077
	1	0.4223	0.399		1	0.4284	0.4011		1	0.4345	0.4033		1	0.4406	0.4055
	1	0.4185	0.3902		1	0.4244	0.3923		1	0.4303	0.3943		1	0.4361	0.3964
	2	0.4147	0.3814		2	0.4204	0.3834		2	0.426	0.3854		2	0.4317	0.3873
E14	3	0.4204	0.3834	E24	3	0.426	0.3854	E34	3	0.4317	0.3873	E44	3	0.4373	0.3893
	4	0.4244	0.3923		4	0.4303	0.3943		4	0.4361	0.3964		4	0.442	0.3985
	1	0.4185	0.3902		1	0.4244	0.3923		1	0.4303	0.3943		1	0.4361	0.3964

Tolerance on each Hue bin (x,y) is +/- 0.007.



015



## LIGHT LED LTW-5630AZLHxx Series

	2700K (IF = 65 mA)														
Rank	-	x	у	Rank	-	x	у	Rank	-	x	у	Rank	-	x	у
	1	0.4562	0.426		1	0.4625	0.4275		1	0.4688	0.429		1	0.475	0.4304
	2	0.4515	0.4168		2	0.4576	0.4183		2	0.4636	0.4197		2	0.4697	0.4211
D11	3	0.4576	0.4183	D21	3	0.4636	0.4197	D31	3	0.4697	0.4211	D41	3	0.4758	0.4225
	4	0.4625	0.4275		4	0.4688	0.429		4	0.475	0.4304		4	0.4813	0.4319
	1	0.4562	0.426		1	0.4625	0.4275		1	0.4688	0.429		1	0.475	0.4304
	1	0.4515	0.4168		1	0.4576	0.4183		1	0.4636	0.4197		1	0.4697	0.4211
	2	0.4468	0.4077		2	0.4526	0.409		2	0.4585	0.4104		2	0.4644	0.4118
D12	3	0.4526	0.409	D22	022 3 0.45	0.4585	0.4104	D32	3	0.4644	0.4118	D42	3	0.4703	0.4132
	4	0.4576	0.4183		4	0.4636	0.4197		4	0.4697	0.4211		4	0.4758	0.4225
	1	0.4515	0.4168		1	1 0.4576 (	0.4183		1	0.4636	0.4197		1	0.4697	0.4211
	1	0.4468	0.4077		1	0.4526	0.409		1	0.4585	0.4104		1	0.4644	0.4118
	2	0.442	0.3985		2	0.4477	0.3998		2	0.4534	0.4011		2	0.4591	0.4025
D13	3	0.4477	0.3998	D23	3	0.4534	0.4011	D33	3	0.4591	0.4025	D43	3	0.4648	0.4038
	4	0.4526	0.409		4	0.4585	0.4104		4	0.4644	0.4118		4	0.4703	0.4132
	1	0.4468	0.4077		1	0.4526	0.409		1	0.4585	0.4104		1	0.4644	0.4118
	1	0.442	0.3985		1	0.4477	0.3998		1	0.4534	0.4011		1	0.4591	0.4025
	2	0.4373	0.3893		2	0.4428	0.3906		2	0.4483	0.3919		2	0.4538	0.3931
D14	3	0.4428	0.3906	D24	3	0.4483	0.3919	D34	3	0.4538	0.3931	D44	3	0.4593	0.3944
	4	0.4477	0.3998		4	0.4534	0.4011		4	0.4591	0.4025		4	0.4648	0.4038
	1	0.442	0.3985		1	0.4477	0.3998		1	0.4534	0.4011		1	0.4591	0.4025

Tolerance on each Hue bin (x,y) is +/- 0.007.





## LIGHT LED LTW-5630AZLHxx Series

#### 5.3 Flux Bin

LITEON®

OPTOELECTRONICS

2700K	$\Phi_v$ Luminous Flux Spec. Table				
	Lumen (Im) at <i>I</i> <sub>F</sub> = 65 mA				
$\Phi_{ m v}$ Bin	Min	Max			
СН	28.0	30.5			
HL	30.5	32.5			
LQ	32.5	34.5			

3000K	$\Phi_{v}$ Luminous Flux Spec. Table				
⊕ Din	Lumen (lm) at <i>l</i> ⊧ = 65 mA				
$\Phi_{ m v}$ Bin	Min	Max			
DI	28.5	31.0			
IM	31.0	33.0			
MR	33.0	35.0			

3500K	$\Phi_{\rm v}$ Luminous Flux Spec. Table				
Φ.D.a	Lumen (lm) at <i>I</i> <sub>F</sub> = 65 mA				
$\Phi_{\rm v}$ Bin	Min	Max			
EJ	29.0	31.5			
JN	31.5	33.5			
NS	33.5	35.5			

4000K	$\Phi_v$ Luminous Flux Spec. Table					
φ. Din	Lumen (Im) at <i>I</i> ⊧ = 65 mA					
$\Phi_{\rm v}$ Bin	Min	Max				
FK	29.5	32.0				
KP	32.0	34.0				
PT	34.0	36.0				

Tolerance on each Luminous Flux bin is +/- 7%.



## LIGHT LED LTW-5630AZLHxx Series

5000K	$\Phi_{v}$ Luminous Flux Spec. Table				
<u>م ۲'</u>	Lumen (lm) at <i>I</i> <sub>F</sub> = 65 mA				
$\Phi_{\rm v}$ Bin	Min	Max			
GL	30.0	32.5			
LQ	32.5	34.5			
QT	34.5	36.5			

5700K	$\Phi_{\rm v}$ Luminous Flux Spec. Table				
$\Phi_{v}$ Bin	Lumen (lm) at <i>l</i> ⊧ = 65 mA				
$Ψ_v$ DIΠ	Min	Max			
FK	29.5	32.0			
KP	32.0	34.0			
PT	34.0	36.0			

6500K	$\Phi_v$ Luminous Flux Spec. Table				
⊕ Die	Lumen (Im) at <i>I</i> <sub>F</sub> = 65 mA				
$\Phi_{ m v}$ Bin	Min	Max			
EJ	29.0	31.5			
JN	31.5	33.5			
NS	33.5	35.5			

Tolerance on each Luminous Flux bin is +/- 7%.





## LIGHT LED LTW-5630AZLHxx Series

#### 5.4 Voltage Bin

V <sub>F</sub> Bin	Forward Voltage (volts) at <i>I</i> <sub>F</sub> = 65mA				
VF DIII	Min	Max			
V1	2.70	2.80			
V2	2.80	2.90			
V3	2.90	3.00			
V4	3.00	3.10			

Tolerance on each Forward Voltage bin is +/- 0.1V

## 6. Bin Code List

## **% Notes: Full Rank on Label**

#### Example: V1 / KP / E32

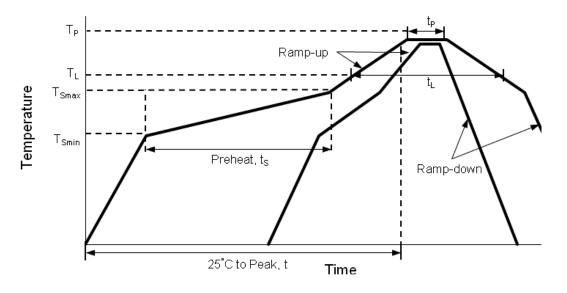
Forward Voltage Rank	Luminous Flux Rank	Color Rank
V1	KP	E32





## LIGHT LED LTW-5630AZLHxx Series

## 7. Reflow Soldering Characteristics



Profile Feature	Lead Free Assembly
Average Ramp-Up Rate ( $T_{Smax}$ to $T_P$ )	3°C / second max
Preheat Temperature Min (T <sub>Smin</sub> )	150°C
Preheat Temperature Max (T <sub>Smax</sub> )	200°C
Preheat Time (t <sub>Smin</sub> to t <sub>Smax</sub> )	60 – 180 seconds
Time Maintained Above Temperature (TL)	217°C
Time Maintained Above Time ( $t_L$ )	60 – 150 seconds
Peak / Classification Temperature (T <sub>P</sub> )	260°C
Time Within 5°C of Actual Peak Temperature $(t_P)$	5 seconds
Ramp – Down Rate	6°C / second max
Time 25°C to Peak Temperature	8 minutes max

#### Notes:

- The LEDs can be soldered using the reflow soldering or hand soldering method. The recommended hand soldering condition is 350 °C max. and 2 secs max. for one time only, and the recommended reflow soldering condition is 260 °C max. and 5 secs max. for three times max.
- 2. All temperatures refer to topside of the package, measured on the package body surface.





## LIGHT LED LTW-5630AZLHxx Series

- 3. The soldering condition referring to J-STD-020. The storage ambient for the LEDs should not exceed 30 °C temperature or 70% relative humidity. It is recommended that LEDs out of their original packaging are soldered within one week. For extended storage out of their original packaging, it is recommended that the LEDs were stored in a sealed container with appropriate desiccant, or desiccators with nitrogen ambient. If the LEDs were unpacked more than 168hrs, baking the LEDs at 60 °C for 24hrs before soldering process.
- 4. The soldering profile could be further referred to different soldering grease material characteristic. The grease vendor will provide this information.
- 5. A rapid-rate process is not recommended for the LEDs cooling down from the peak temperature.
- 6. Although the recommended reflow conditions are specified above, the reflow or hand soldering condition at the lowest possible temperature is desirable for the LEDs.
- LiteOn cannot make a guarantee on the LEDs which have been already assembled using the dip soldering method.



## LIGHT LED LTW-5630AZLHxx Series

## 8. Reliability Test

No	Test item	Test Condition	Duration	Number of Damaged
1	Steady State Operating Life of High Temperature (HTOL)	Ts=55°C, <i>I</i> ⊧=65mA	1000 hrs	0/20
2	Steady State Operating Life of High Temperature (HTOL)	Ts=85°C, <i>I</i> ⊧=65mA	1000 hrs	0/20
3	Steady State Operating Life of Low Temperature (LTOL)	Ta=-40°C, <i>I</i> ⊧=65mA	1000 hrs	0/20
4	Pulse Wet Operating Life of High Temperature (PWHTOL)	60°C/90%RH, <i>I</i> ⊧=65mA 30mins ON/30min OFF	500 hrs	0/20
5	High Temperature Storage (HTS)	100°C	1000 hrs	0/20
6	Low Temperature Storage (LTS)	-40°C	1000 hrs	0/20
7	Thermal Cycle (TC)	-40°C~100°C 30min dwell 5min transfer	200 cycles	0/20
8	Thermal Shock (TS)	-40°C~100°C 20min dwell 20sec transfer	200 cycles	0/20
9	Solder Resistance (SR)	265°C, 3X MSL	5sec	0/20
10	Solder Ability (SA)	245°∁5sec, 95% coverage	5sec	0/11
11	Mechanical Shock (MS)	1500G 0.5msec pulse shock	each 6 axis	0/6
12	Random Vibration (RV)	6G RMS, 10-2000Hz, 10min	per axis	0/6
13	Variable Vibration Frequency (VVF)	10-2000-10Hz, log or linear sweep rate, 20G for 1 min, 1.5mm each apply 3x per axis	over 6hrs	0/6
14	Salt Spread (SS)	<b>35</b> °C, <b>30g/m²/day</b>	48hrs	0/11
15	Pulse Operating Life of High Temperature	Ta=85°C, I <sub>F</sub> =400mA, duty cycle=1/10, pulse width <10 $\mu$ s	1000hrs	0/20

Criteria for Judging the Damage

Item	Symbol	Test Condition	Criteria for Judgment		
nem			Min.	Max.	
Forward Voltage	V <sub>F</sub>	<i>I</i> ⊧=Typical Current		U.S.L. x 1.1	
Luminous Flux	lm	<i>I</i> ⊧=Typical Current	L.S.L. x 0.7		
CCX&CCY	x,y	<i>I</i> <sub>F</sub> =Typical Current		Shift<0.02	





## LIGHT LED LTW-5630AZLHxx Series

#### 9. User Guide

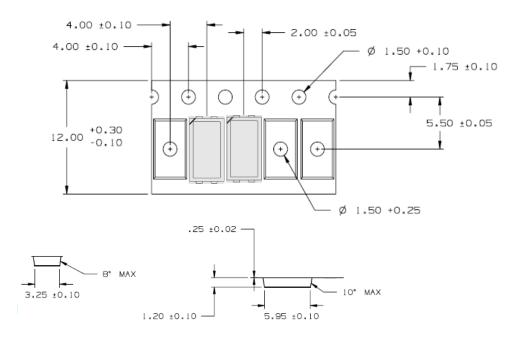
#### Cleaning

Do not use unspecified chemical liquid to clean LED they could harm the package. If cleaning is necessary, immerse the LED in ethyl alcohol or isopropyl alcohol at normal temperature for less than one minute.

#### Recommend Printed Circuit Board Attachment Pad

# Infrared / vapor phase Reflow Soldering

#### Package Dimensions of Tape





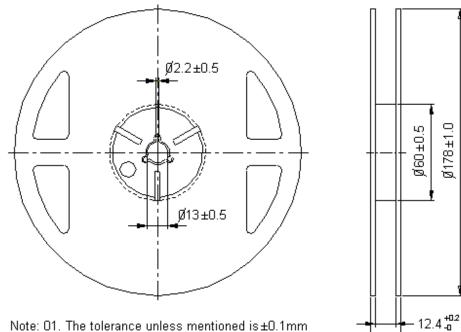
## LIGHT LED LTW-5630AZLHxx Series

- 18.4 Max

Part No. : 5630AZLHxx Series

BNS-OD-FC002/A4

Package Dimensions of Reel



Note: 01. The tolerance unless mentioned is±0.1mm 02. The measured unit is "mm"

#### Notes:

- 1. Empty component pockets sealed with top cover tape.
- 2. 7 inch reel-3000 pieces per reel.
- 3. Minimum packing quantity is 500 pieces for remainders.
- 4. The maximum number of consecutive missing lamps is two.
- 5. In accordance with EIA-481-1-B specifications.



## LIGHT LED LTW-5630AZLHxx Series

#### **10. Cautions**

#### **10.1 Application**

The LEDs described here are intended to be used for ordinary electronic equipment (such as office equipment, communication equipment and household applications). Consult Liteon's Sales in advance for information on applications in which exceptional reliability is required, particularly when the failure or malfunction of the LEDs may directly jeopardize life or health (such as in aviation, transportation, traffic control equipment, medical and life support systems and safety devices).

#### 10.2 Storage

This product is qualified as Moisture sensitive Level 3 per JEDEC J-STD-020 Precaution when handing this moisture sensitive product is important to ensure the reliability of the product.

The package is sealed:

The LEDs should be stored at 30°C or less and 90%RH or less. And the LEDs are limited to use within one year, while the LEDs is packed in moisture-proof package with the desiccants inside.

#### The package is opened:

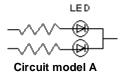
The LEDs should be stored at 30°C or less and 60%RH or less. Moreover, the LEDs are limited to solder process within 168hrs. If exceed the storage limiting time since opened, that we recommended to baking LEDs at 60°C at least 24hrs. To seal the remainder LEDs return to package, it's recommended to be with workable desiccants in original package.

#### **10.3 Cleaning**

Use alcohol-based cleaning solvents such as isopropyl alcohol to clean the LED if necessary.

#### 10.4 Drive Mode

An LED is a current-operated device. In order to ensure intensity uniformity on multiple LEDs connected in parallel in an application, it is recommended that a current limiting resistor be incorporated in the drive circuit, in series with each LED as shown in Circuit A below



LED

Circuit model B

(A) Recommended circuit.



## LIGHT LED LTW-5630AZLHxx Series

(B) The brightness of each LED might appear different due to the differences in the I-V characteristics of those LEDs.

#### 10.5 ESD (Electrostatic Discharge)

Static Electricity or power surge will damage the LED. Suggestions to prevent ESD damage:

- Use of a conductive wrist band or anti-electrostatic glove when handling these LEDs.
- All devices, equipment, and machinery must be properly grounded.
- Work tables, storage racks, etc. should be properly grounded.
- Use ion blower to neutralize the static charge which might have built up on surface of the LED's plastic lens as a result of friction between LEDs during storage and handling.

ESD-damaged LEDs will exhibit abnormal characteristics such as high reverse leakage current, low forward voltage, or "no lightup" at low currents. To verify for ESD damage, check for "light up" and V<sub>F</sub> of the suspect LEDs at low currents. The V<sub>F</sub> of "good" LEDs should be >2.0V@0.1mA for InGaN product and >1.4V@0.1mA for AlInGaP product.

#### **10.6 Suggested Checking List:**

- Training and Certification
  - 1. Everyone working in a static-safe area is ESD-certified?
  - 2. Training records kept and re-certification dates monitored?
- Static-Safe Workstation & Work Areas
  - 1. Static-safe workstation or work-areas have ESD signs?
  - All surfaces and objects at all static-safe workstation and within 1 ft measure less than 100V?
  - 3. All ionizer activated, positioned towards the units?
  - 4. Each work surface mats grounding is good?
- Personnel Grounding
  - 1. Every person (including visitors) handling ESD sensitive (ESDS) items wear wrist strap, heel strap or conductive shoes with conductive flooring?
  - 2. If conductive footwear used, conductive flooring also present where operator stand or walk?
  - 3. Garments, hairs or anything closer than 1 ft to ESD items measure less than 100V\*?





## LIGHT LED LTW-5630AZLHxx Series

- 4. Every wrist strap or heel strap/conductive shoes checked daily and result recorded for all DLs?
- All wrist strap or heel strap checkers calibration up to date?
   Note: \*50V for Blue LED.
- Device Handling
  - 1. Every ESDS items identified by EIA-471 labels on item or packaging?
  - 2. All ESDS items completely inside properly closed static-shielding containers when not at static-safe workstation?
  - 3. No static charge generators (e.g. plastics) inside shielding containers with ESDS items?
  - 4. All flexible conductive and dissipative package materials inspected before reuse or recycle?
- Others
  - 1. Audit result reported to entity ESD control coordinator?
  - 2. Corrective action from previous audits completed?
  - 3. Are audit records complete and on file?

#### 10.7 Others:

- Do not put any pressure on the light emitting surface either by finger or any hand tool and do not stack the products. Stress or pressure may cause damage to the wires of the LED array.
- This product is not designed for the use under any of the following conditions, please confirm the performance and reliability are well enough if you use it under any of the following conditions
- Do not use sulfur-containing materials in commercial products including the materials such as seals and adhesives that may contain sulfur.
- Do not put this product in a place with a lot of moisture (over 85% relative humidity), dew condensation, briny air, and corrosive gas (Cl, H<sub>2</sub>S, NH<sub>3</sub>, SO<sub>2</sub>, NO<sub>X</sub>, etc.), exposure to a corrosive environment may affect silver plating.
- The appearance and specifications of the product may be modified for improvement without prior notice.





## LIGHT LED LTW-5630AZLHxx Series

## **Revision History:**

Revision Date: 2015-6-3 (Ver -3.3)

Version	Page	Content of Change	Date Record
0		Preliminary Version	2015.03.30
3.1	6, 17, 18	flux bin modified	2015.05.28
3.2		Remove Preliminary	2015.05.28
3.3	5,6,19	spec modified	2015.06.03
3.4	5,6	Typical flux modified	2015.06.10
3.5	5	Adding efficiency	2015.06.17

