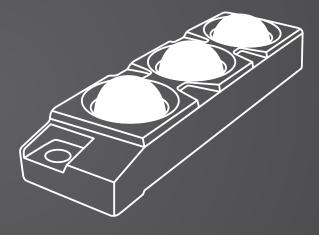
LEDDEX Value Line

LED Module for medium sized signage

- _Wide lighting angle 160°
- _High luminous efficiency 104 lm/W
- _CC driver
- _3 years warranty
- _Narrow and slim body
- _Can be cut between every module





GENERAL INFORMATION

FEATURES

- _High reliability LEDs
- _High luminous efficiency 104 lm/W
- _Wide lighting angle lens 160°
- Constant current driver (CC)
- _Can be cut between every module
- _Attached 3M double-sided adhesive tape

APPLICATIONS

- _Typically used in medium sized signage
- _Can depth/returns: 50 150 mm
- _Medium sized light boxes
- _Narrow letters
- _Double-sided totems/pylons

VISUAL APPEARANCE



TECHNICAL SPECIFICATIONS

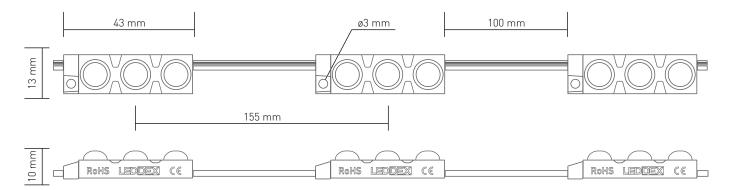
MAIN SPECIFICATIONS

Product code	LMV-LMID-S-W3	LMV-LMID-S-WW3						
Available colors	white	warm white						
Color temperature, K	7000~8000K	3000~3500K						
Power, W	0.72W	0.72W						
Typical luminous flux, lm	75 lm 70 lm							
LED Type	3014							
Dimensions	43 x 13 x 10 mm							
Protection class	IP65 - fully enclosed body							

OTHER SPECIFICATIONS

Drivers	Constant current (CC), Dimming: available					
Working temperature	-30C° ~ +50C°					
Cable length	Cable: 100 mm, Between centers: 155 mm					
Mounting	Double-sided adhesive tape and mounting hole					
Packaging	100 pcs. per bag, 2000 pcs. per outer carton					

TECHNICAL DRAWING





LAYOUT AND SIZE COMPARISON

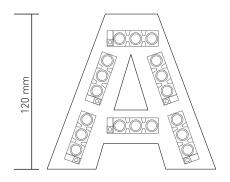
DEPTH RECOMMENDATION

VALUE SERIES LED MODULES

Product	Letter / Lightbox / Projector sign depth, mm																						
rroddet	40	50	60	70	80	90	100	110	120	130	140	150	160	170	180	190	200	210	220	230	240	250	
LMV-MINI-X2	*	•	•																				
LMV-LMIN-S-X1	•	•	•	•	•																		
LMV-LMID-S-X3		•	•	•	•	•	•	•	•	•	•	•											
LMV-LMAX-X3							•	•	•	•	•	•	•	•	•	•	•						

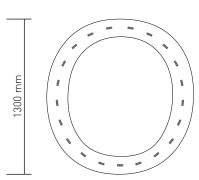
LAYOUT EXAMPLE

LMV-LMID-S-X3 LED MODULE



Height: 120 mm Stroke: 40 mm Depth: 60 mm Brightness: ~420

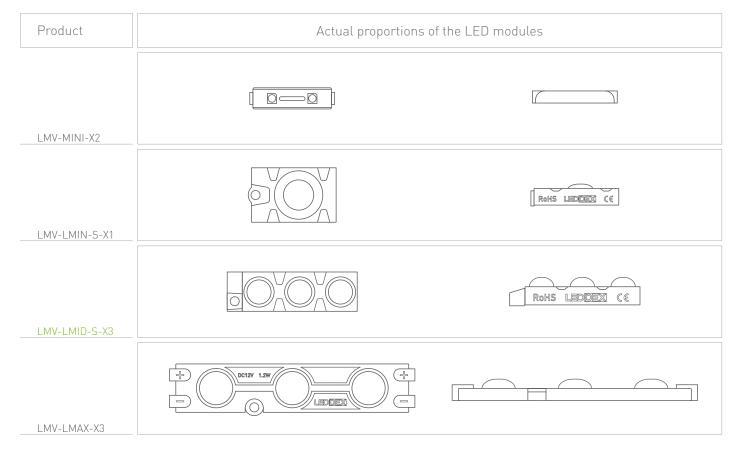
Brightness: ~4200 lx Typeface: Arial Black



Height: 1200 mm Stroke: 150 mm Depth: 100 mm Brightness: ~1050 lx Typeface: Helvetica

SIZE COMPARISON

VALUE SERIES LED MODULES

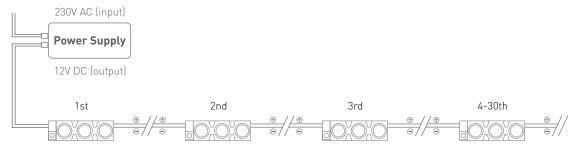




CONNECTION IN SERIES AND PARALLEL

CONNECTION


IN SERIES



Can be cut between every module

CONNECTION

IN PARALLEL





POWER SUPPLIES AND PACKAGING

POWER SUPPLIES

MAX. NO. OF MODULES PER POWER SUPPLY

Product	LPS-12V18W Power: 18W	LPS-12V60W Power: 60W	LPS-12V100W Power: 102W
LMV-MINI-X2 (0.3W per pc.)	50	167	278
LMV-LMIN-S-X1 (0.36W per pc.)	42	140	233
LMV-LMID-S-X3 (0.72W per pc.)	21	69	117
LMV-LMAX-X3 (1.20W per pc.)	13	42	70

PACKAGING

NO. OF MODULES PER PACKAGE

Product	Plastic bag	Outer carton
LMV-MINI-X2	500	10000
LMV-LMIN-S-X1	180	1980
LMV-LMID-S-X3	100	2000
LMV-LMAX-X3	30	1500