

## SURFACE MOUNT DISPLAY



ATTENTION **OBSERVE PRECAUTIONS** FOR HANDLING ELECTROSTATIC DISCHARGE SENSITIVE DEVICES

Part Number: KCSA56-136-B-26

## **Features**

- 0.56 inch digit height.
- Low current operation.
- Excellent character appearance.
- Mechanically rugged.
- Gray face, white segment.
- Package: 400pcs/ reel.
- Moisture sensitivity level : level 2a.
- RoHS compliant.

## Description

The Blue source color devices are made with InGaN on SiC Light Emitting Diode.

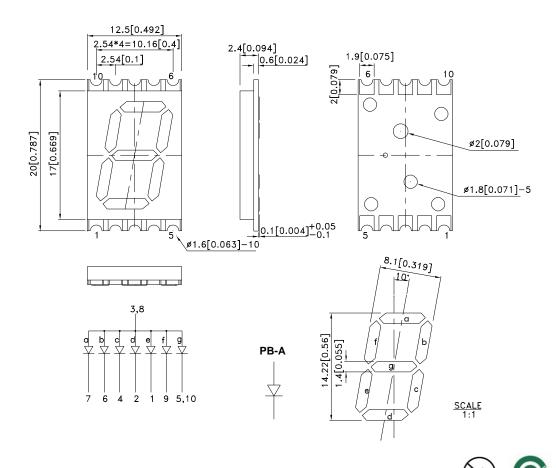
Static electricity and surge damage the LEDS.

It is recommended to use a wrist band or anti-electrostatic glove when handling the LEDs.

Blue

All devices, equipment and machinery must be electrically grounded.

# Package Dimensions& Internal Circuit Diagram



- 1. All dimensions are in millimeters (inches), Tolerance is ±0.25(0.01")unless otherwise noted.
- The specifications, characteristics and technical data described in the datasheet are subject to change without prior notice.
   The gap between the reflector and PCB shall not exceed 0.25mm.

SPEC NO: DSAN0224 **REV NO: V.2B DATE: JUN/28/2013** PAGE: 1 OF 5 APPROVED: WYNEC **CHECKED:** Joe Lee DRAWN: Q.M.Chen ERP: 1351000712

## **Selection Guide**

Part No.	Dice	Lens Type	lv (uc @ 10		Description
		21	Min.	Тур.	
KCSA56-136-B-26	Blue (InGaN)	White Diffused	1400	4000	Common Anode

- 1. Luminous intensity/ luminous Flux: +/-15%.
  2. Luminous intensity value is traceable to the CIE127-2007 compliant national standards.

# Electrical / Optical Characteristics at TA=25°C

Symbol	Parameter	Device	Тур.	Max.	Units	Test Conditions
λpeak	Peak Wavelength	Blue	468		nm	IF=20mA
λD [1]	Dominant Wavelength	Blue	465		nm	IF=20mA
Δλ1/2	Spectral Line Half-width	Blue	21		nm	IF=20mA
С	Capacitance	Blue	100		pF	VF=0V;f=1MHz
VF [2]	Forward Voltage	Blue	3.2	4.0	V	IF=20mA
IR	Reverse Current	Blue		10	uA	VR=5V

### Notes:

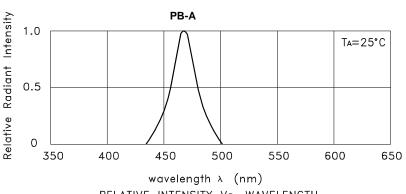
- 1.Wavelength: +/-1nm. 2. Forward Voltage: +/-0.1V.
- 3. Wavelength value is traceable to the CIE127-2007 compliant national standards.

# Absolute Maximum Ratings at TA=25°C

Parameter	Blue	Units	
Power dissipation	120	mW	
DC Forward Current	30	mA	
Peak Forward Current [1]	100	mA	
Reverse Voltage	5	V	
Operating / Storage Temperature	-40°C To +85°C		

1. 1/10 Duty Cycle, 0.1ms Pulse Width.

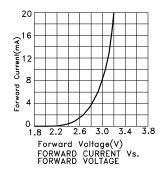
SPEC NO: DSAN0224 **REV NO: V.2B** DATE: JUN/28/2013 PAGE: 2 OF 5 APPROVED: WYNEC **CHECKED:** Joe Lee DRAWN: Q.M.Chen ERP: 1351000712

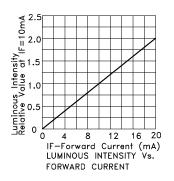


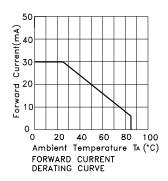
RELATIVE INTENSITY Vs. WAVELENGTH

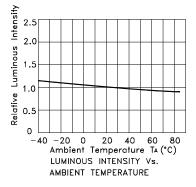
**Blue** 

### KCSA56-136-B-26



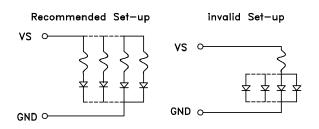






# CIRCUIT DESIGN NOTES

- 1.Protective current-limiting resistors may be necessary to operate the Displays.
- 2.LEDs mounted in parallel should each be placed in series with its own current-limiting resistor.



SPEC NO: DSAN0224 **APPROVED: WYNEC** 

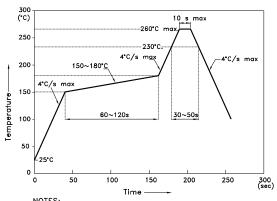
**REV NO: V.2B CHECKED:** Joe Lee

**DATE: JUN/28/2013** DRAWN: Q.M.Chen

PAGE: 3 OF 5 ERP: 1351000712

## KCSA56-136-B-26

Reflow Soldering Profile For Lead-free SMT Process.



NOTES:

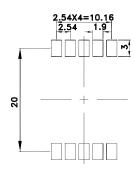
1.We recommend the reflow temperature 245°C(+/-5°C). The maximum soldering temperature should be limited to 260°C.

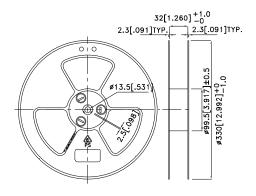
2.Don't cause stress to the epoxy resin while it is exposed to high temperature.

3. Number of reflow process shall be 2 times or less.

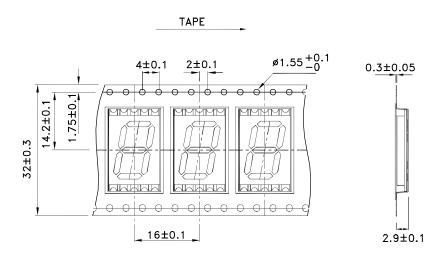
# **Recommended Soldering Pattern** (Units: mm; Tolerance: ± 0.15)

## **Reel Dimension**

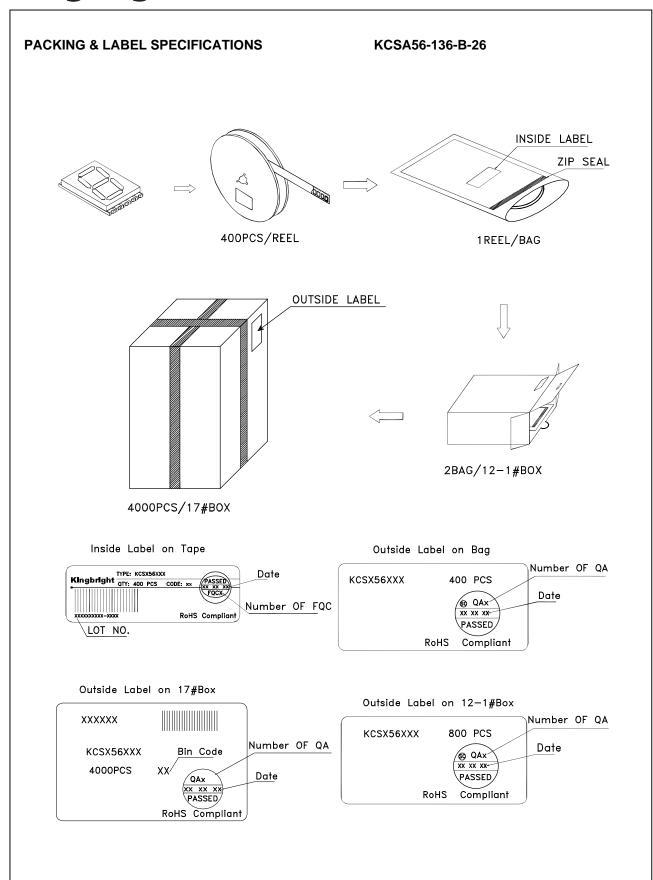




# **Tape Specifications** (Units: mm)



SPEC NO: DSAN0224 **REV NO: V.2B** DATE: JUN/28/2013 PAGE: 4 OF 5 **APPROVED: WYNEC CHECKED:** Joe Lee DRAWN: Q.M.Chen ERP: 1351000712



 SPEC NO: DSAN0224
 REV NO: V.2B
 DATE: JUN/28/2013
 PAGE: 5 OF 5

 APPROVED: WYNEC
 CHECKED: Joe Lee
 DRAWN: Q.M.Chen
 ERP: 1351000712

Detailed application notes are listed on our website. http://www.kingbright.com/application\_notes