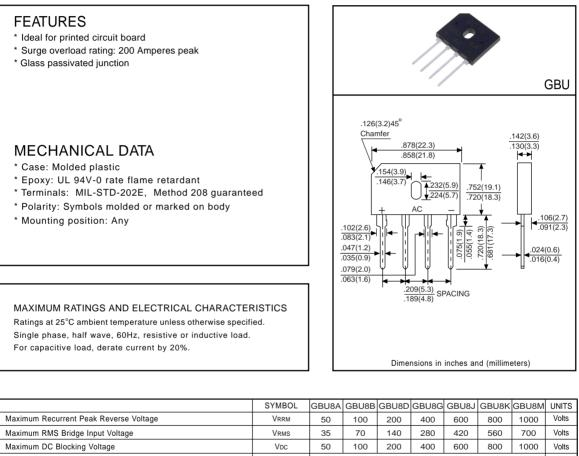
DC COMPONENTS CO., LTD.GBU8ATHRURECTIFIER SPECIALISTSGBU8M

TECHNICAL SPECIFICATIONS OF SINGLE-PHASE GLASS PASSIVATED BRIDGE RECTIFIER

VOLTAGE RANGE - 50 to 1000 Volts

CURRENT - 8.0 Amperes



Maximum DC Blocking Voltage		VDC	50	100	200	400	600	800	1000	Volts
5	(with heatsink Note 2) (without heatsink)		8.0 3.2							Amps
Peak Forward Surge Current 8.3 ms single half sine-wave superimposed on rated load (JEDEC Method)		IFSM	200							Amps
Maximum Forward Voltage Drop per element at 4.0A DC		VF	1.0							Volts
Maximum DC Reverse Current at Rated	@TJ = 25°C	IR	10							- μAmps
DC Blocking Voltage per element	@Tj = 125°C	IX	500							
I ² t Rating for Fusing (t<8.3ms)		l ² t	166							A ² Sec
Typical Junction Capacitance (Note1)		CJ	60							pF
Typical Thermal Resistance (Note 2)		RθJC	2.2							°C/W
Operating Temperature Range		TJ	-55 to +150							°C
Storage Temperature Range		Tstg	-55 to +150							°C

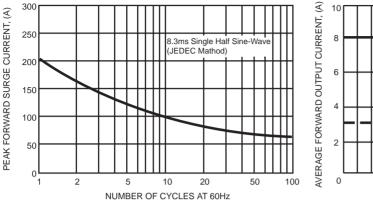
 $\mathsf{NOTES}: \mathsf{1.Measured}$ at 1 MHz and applied reverse voltage of 4.0 volts.

2. Thermal Resistance from Junction to Case per element Unit mounted on 50x50x1.6mm Cu plate heat-sink.

RATING AND CHARACTERISTIC CURVES (GBU8A THRU GBU8M)

FIG. 1 - MAXIMUM NON-REPETITIVE FORWARD SURGE CURRENT

FIG. 2 - TYPICAL FORWARD CURRENT DERATING CURVE



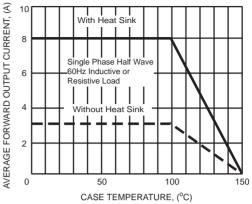


FIG. 3 - TYPICAL INSTANTANEOUS FORWARD CHARACTERISTICS

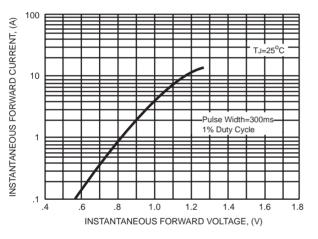
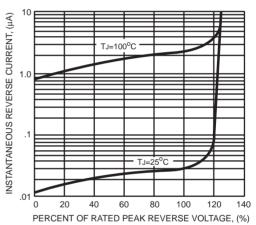
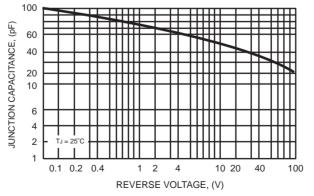


FIG. 4 - TYPICAL REVERSE CHARACTERISTICS







Disclaimer

Any Customer or user of this document or products described herein in such applications shall assume all risks of such use and will agree to hold *DC COMPONENTS* are harmless against all damages.

DC COMPONENTS disclaims any and all liability arising out of the application or use of any product, including consequential or incidental damages. It is the customer's responsibility to validate that a particular product with the properties described in the product specification is suitable for use in a particular application.

DC COMPONENTS reserve the right to make modifications, enhancements, improvements, corrections or other changes without further notice to this document and any product described herein , and disclaim any and all liability for any errors, inaccuracies or incompleteness contained in any datasheet or in any other disclosure relating to any product.

Unless otherwise in writing, *DC COMPONENTS* products are intended for use as general electronic components in standard applications (eg: Consumer electronic, Computer equipment, Office equipment, etc.), and not recommended for use in a high specific application where a failure or malfunction of the device could result in human injury or death (eg: Aerospace equipment, Submarine cables, Combustion equipment, Safety devices, Life support systems, etc.)

Customers using or selling *DC COMPONENTS* products not expressly indicated for use in such applications do so at their own risk. If customer intended to use *DC COMPONENTS* standard quality grade devices for applications not envisioned by *DC COMPONENTS*, please contact our sales representatives in advance.

