EM FIT 75/220...240/1A6 CS L

ELEMENT EM FIT SELV | Linear / Area Constant Current - Non dimmable



Product family features

- Line frequency: 50 Hz | 60 Hz
- Supply voltage: 220...240 V
- Lifetime: up to 50,000 h (temperature at T_c max. = -10 °C, max 10% failure rate)
- SELV driver
- Wide output voltage range
- Fixed output (no dimming)

Product family benefits

- Small housing design
- Flexible current setting (DIPswitch 4 currents)
- Enhanced safety due to overload, overtemperature, short-circuit protection
- High efficiency
- Long lasting and high reliability
- High light quality due to low ripple current

www.inventronicsglobal.com

Areas of application

- Linear and area lighting
- Shop lighting
- Industry lighting
- Offices, Public buildings, Supermarkets
- Suitable for luminaires of protection class I and II

Specifications are subject to changes without notice.

Technical data

Electrical data

Nominal input voltage	220240 V		
Mains frequency	50/60 Hz		
Input voltage AC	198264 V		
Current set	DipSwitch		
Total harmonic distortion	< 20 % ¹⁾		
Power factor λ	0.95 ²⁾		
Efficiency in full-load	89 % ³⁾		
Device power loss	9.7 W ⁴⁾		
Inrush current	60 A ⁵⁾		
Max. ECG no. on circuit breaker 10 A (B)	7		
Max. ECG no. on circuit breaker 16 A (B)	12		
Surge capability (L/N-Ground)	2 kV ⁶⁾		
Surge capability (L-N)	1 kV		
Nominal output voltage	2751 V ⁷⁾		
U-OUT (working voltage)	< 60 V		
Nominal output current	1300 mA / 1400 mA / 1500 mA / 1600 mA ⁸⁾		
Output current tolerance	±7.5 %		
Output ripple current (100 Hz)	< 10 % ⁹⁾		
Output PSTLM	≤1		
Output SVM	≤0.4		
Nominal output power	35.181.6 W		
Maximum output power	81.6 W		
Galvanic isolation	SELV		

1) At full load, 230 V, 50 Hz / see graphs

2) Half load at 230 V / 50 Hz

3) at 230 V, 50 Hz

4) At 230 V

5) t $_{width}$ = 190 µs typical (measured at 50 % I $_{peak}$) 6) L/N – PE acc to EN 61547 Cluase 5.7

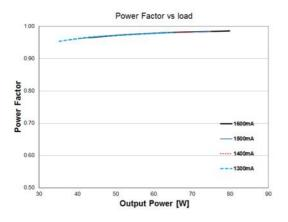
7) At 1300/1400/1500/1600 mA output current

8) ±7.5%

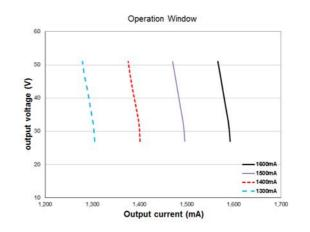
9) Ripple average at 100 Hz

www.inventronicsglobal.com

Typical Power Factor v Load



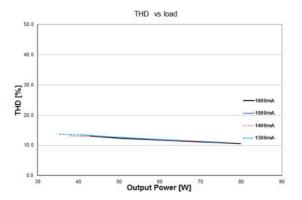
Operating Window



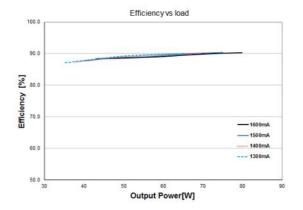
EM FIT 75 220 240 1A6 CS L Typical Power Factor vs Load

EM FIT 75 220 240 1A6 CS L Operating Window

Typical THD v Load



Typical Efficiency v Load 230 V 50 Hz



EM FIT 75 220 240 1A6 CS L Typical THD vs Load

EM FIT 75 220 240 1A6 CS L Typical Efficiency vs Load

Dimensions & weight





Length	280.0 mm			
Width	30.0 mm			
Height	21.0 mm			
Mounting hole spacing, length	270.0 mm			
Cable cross-section, input side	0.51.5 mm ² / 0.751.5 mm ² ¹⁾			
Cable cross-section, output side	0.51.5 mm ² / 0.751.5 mm ² ¹⁾			
Wire preparation length, input side	78 mm			
Wire preparation length, output side	78 mm			
Product weight	210.00 g			

1) Solid or flexible leads

Colors & materials

Casing material	Metal

Temperatures & operating conditions

Ambient temperature range	-20+50 °C
Maximum temperature at tc test point	75 °C
Max.housing temperature in case of fault	110 °C
Temperature range at storage	-4085 °C
Permitted rel. humidity during operation	590 % ¹⁾

1) Non-condensing

www.inventronicsglobal.com

Lifespan

ECG lifetime

35000 h / 50000 h ¹⁾

1) At maximum T_c = 75°C / 10% failure rate / At maximum T_c = 65°C / 10% failure rate

Additional product data

·····			
Encapsulated	No		
Capabilities			
Programming interface	Dipswitch		
Dimmable	No		
Constant lumen function	No		
Max. cable length to lamp/LED module	2.0 m ¹⁾		
Suitable for fixtures with prot. class	1		
Type of connection, input side	Terminal		
Type of connection, output side	Terminal		
Number of channels	1		
Overheating protection	Automatic reversible		
Overload protection	Automatic reversible		
Short-circuit protection	Automatic reversible		
Intended for no-load operation	No		
No-load proof	Yes		

1) Output wires must be routed as close as possible to each other

Programming

Programming device	DIPswitch
Tuner4TRONIC	No
Tuner4TRONIC Field App	No
Box programming	No

Certificates & standards

Approval marks – approval	CE / CCC / ENEC / RCM / EAC / UKCA
Standards	Acc. to IEC 61347-1 / Acc. to IEC 61347-2-13 / Acc. to IEC 62384 / Acc. to IEC 61000-3-2 / Acc. to IEC 61547 / CISPR 15/EN 55015
Type of protection	IP20
Protection class	1

Logistical data

Environmental information

Information according Art. 33 of EU Regulation (EC) 1907/2006 (REACh)				
Date of Declaration 24-03-2024				
Primary Article Identifier	4062172220033			
Declaration No. in SCIP database	In work			

Download Data

File					
Certificates	PDF	OT constant current EAC DE PA01 B 34987 21 071221			
Certificates	PDF	►EM FIT CS L CB NL 74845 071221			
Certificates	PDF	EM FIT CS L&D CS L ENEC 35 120653 071221			
Certificates	PDF	EM FIT 60 75 CS L CCC 2021171002004191 071221			
Certificates	PDF	NSW27964 2 certificate of EM FIT CS L			
Mandatory Publications	PDF	EM FIT CS L CE 4332115 161023			
Mandatory Publications	PDF	EM FIT CS L UK DoC 4332152 090821			
User instruction	PDF	ELEMENT LED Power Supply			

Ecodesign regulation information:

Intended for use with LED modules.

The forward voltage of the LED light source shall be within the defined operating window of the control gear in all operating conditions including dimming if applicable.

Separate control gear and light sources must be disposed of at certified disposal companies in accordance with Directive 2012/19/EU (WEEE) in the EU and with Waste Electrical and Electronic Equipment (WEEE) Regulations 2013 in the UK. For this purpose, collection points for recycling centres and take-back systems (CRSO) are available from retailers or private disposal companies, which accept separate control gear and light sources free of charge. In this way, raw materials are conserved and materials are recycled.

Logistical Data

Product code	Product description	Packaging unit (Pieces/Unit)	Dimensions (length x width x height)	Volume	Gross weight
4062172220033	EM FIT 75/220240/1A6 CS L	Shipping carton box 20 Pieces	375 x 320 x 75 mm	9.00 dm³	4779.00 g

The mentioned product code describes the smallest quantity unit which can be ordered. One shipping unit can contain one or more single products. When placing an order, for the quantity please enter single or multiples of a shipping unit

Disclaimer

Subject to change without notice. Errors and omission excepted. Always make sure to use the most recent release.