EM FIT 40/220...240/800 CS L

ELEMENT EM FIT SELV | Linear / Area Constant Current - Non dimmable



Product family features

- Line frequency: 50 Hz | 60 Hz
- Supply voltage: 220...240 V
- Lifetime: up to 50,000 h (temperature at T_c max. = -10 °C, max 10% failure rate)
- SELV driver
- Wide output voltage range
- Fixed output (no dimming)

Product family benefits

- Small housing design
- Flexible current setting (DIPswitch 4 currents)
- Enhanced safety due to overload, overtemperature, short-circuit protection
- High efficiency
- Long lasting and high reliability
- High light quality due to low ripple current

Areas of application

- Linear and area lighting
- Shop lighting
- Industry lighting
- Offices, Public buildings, Supermarkets
- Suitable for luminaires of protection class I and II



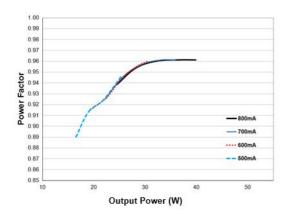
Technical data

Electrical data

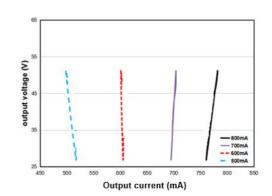
220240 V
50/60 Hz
198264 V
DipSwitch
< 20 % ¹⁾
0.95 ²⁾
87 % ³⁾
6.1 W ⁴⁾
45 A ⁵⁾
14
23
2 kV ⁶⁾
1 kV
2751 V ⁷⁾
< 60 V
500 mA / 600 mA / 700 mA / 800 mA ⁸⁾
±7.5 %
< 10 % ⁹⁾
≤1
≤0.4
13.540.8 W
40.8 W
SELV

- 1) At full load, 230 V, 50 Hz / see graphs
- 2) Full load at 230 V / 50 Hz
- 3) at 230 V, 50 Hz
- 4) At 230 V
- 5) t $_{\rm width}$ = 130 µs typical (measured at 50 % I $_{\rm peak}$) 6) L/N PE acc to EN 61547 Cluase 5.7
- 7) At 500/600/700/800 mA output current
- 8) ±7.5%
- 9) Ripple average at 100 Hz

Typical Power Factor v Load



Operating Window




EM FIT 40 220-240 800 CS L Typical Power Factor vs. Load

Typical THD v Load

5.0

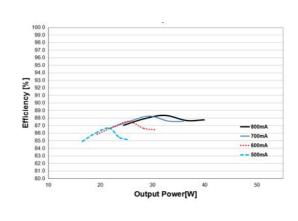
0.0



Output Power [W]

EM FIT 40 220-240 800 CS L Operating Window

Typical Efficiency v Load 230 V 50 Hz



EM FIT 40 220-240 800 CS L Typical THD vs Load

EM FIT 40 220-240 800 CS L Typical Efficiency vs. Load

Dimensions & weight









Length	210.0 mm
Width	30.0 mm
Height	21.0 mm
Mounting hole spacing, length	200.0 mm
Cable cross-section, input side	0.51.5 mm² / 0.751.5 mm² ¹⁾
Cable cross-section, output side	0.51.5 mm² / 0.751.5 mm² ¹⁾
Wire preparation length, input side	78 mm
Wire preparation length, output side	78 mm
Product weight	140.00 g

¹⁾ Solid or flexible leads

Colors & materials

Casing material	Metal

Temperatures & operating conditions

Ambient temperature range	-20+50 °C
Maximum temperature at tc test point	75 °C
Max.housing temperature in case of fault	110 °C
Temperature range at storage	-40+85 °C
Permitted rel. humidity during operation	590 % ¹⁾

¹⁾ Non-condensing



Lifespan

ECG lifetime	35000 h / 50000 h ¹⁾

1) At maximum T_c = 75°C / 10% failure rate / At maximum T_c = 65°C / 10% failure rate

Additional product data

Encapsulated	No
--------------	----

Capabilities

Programming interface	Dipswitch
Dimmable	No
Constant lumen function	No
Max. cable length to lamp/LED module	2.0 m ¹⁾
Suitable for fixtures with prot. class	1
Type of connection, input side	Terminal
Type of connection, output side	Terminal
Number of channels	1
Overheating protection	Automatic reversible
Overload protection	Automatic reversible
Short-circuit protection	Automatic reversible
Intended for no-load operation	No
No-load proof	Yes

¹⁾ Output wires must be routed as close as possible to each other



Programming

Programming device	DIPswitch
Tuner4TRONIC	No
Tuner4TRONIC Field App	No
Box programming	No

Certificates & standards

Approval marks – approval	CE / ENEC / RCM / EAC / CCC / UKCA
Standards	Acc. to IEC 61347-1 / Acc. to IEC 61347-2-13 / Acc. to IEC 62384 / Acc. to IEC 61000-3-2 / Acc. to IEC 61547 / CISPR 15/EN 55015
Type of protection	IP20
Protection class	I

Logistical data

Commodity code	85044083900

Environmental information

Information according Art. 33 of EU Regulation (EC) 1907/2006 (REACh)	
Date of Declaration	24-03-2024
Primary Article Identifier	4062172219990
Declaration No. in SCIP database	In work



Download Data

File		
Certificates	PDF	►OT constant current EAC DE PA01 B 34987 21 071221
Certificates	PDF	►EM FIT CS L CB NL 74845 071221
Certificates	PDF	►EM FIT CS L&D CS L ENEC 35 120653 071221
Certificates	PDF	EM FIT 40 CS L CCC 2021171002004174 071221
Certificates	PDF	►NSW27964 2 certificate of EM FIT CS L
Mandatory Publications	PDF	►EM FIT CS L CE 4332115 161023
Mandatory Publications	PDF	►EM FIT CS L UK DoC 4332152 090821
User instruction	PDF	►ELEMENT LED Power Supply

Ecodesign regulation information:

Intended for use with LED modules.

The forward voltage of the LED light source shall be within the defined operating window of the control gear in all operating conditions including dimming if applicable.

Separate control gear and light sources must be disposed of at certified disposal companies in accordance with Directive 2012/19/EU (WEEE) in the EU and with Waste Electrical and Electronic Equipment (WEEE) Regulations 2013 in the UK. For this purpose, collection points for recycling centres and take-back systems (CRSO) are available from retailers or private disposal companies, which accept separate control gear and light sources free of charge. In this way, raw materials are conserved and materials are recycled.



Logistical Data

Product code	Product description	Packaging unit (Pieces/Unit)	Dimensions (length x width x height)	Volume	Gross weight
4062172219990	EM FIT 40/220240/800 CS L	Shipping carton box 20 Pieces	375 x 250 x 75 mm	7.03 dm³	3234.00 g

The mentioned product code describes the smallest quantity unit which can be ordered. One shipping unit can contain one or more single products. When placing an order, for the quantity please enter single or multiples of a shipping unit

Disclaimer

Subject to change without notice. Errors and omission excepted. Always make sure to use the most recent release.