

### Continental Device India Limited

An ISO/TS 16949, ISO 9001 and ISO 14001 Certified Company



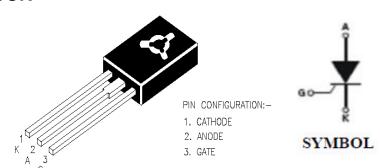


SCR

C106M, C106D

**TO-126** 

**Plastic Package** 



#### Features:

- . High Blocking Voltage
- . Low On-State Voltage and high ITSM
- . RoHS Compliant

#### **Description:**

Suitable to fit all Models of Control like Phase control, Heating Control, Voltage Regulation Circuits etc.

# ABSOLUTE MAXIMUM RATINGS (T<sub>J</sub>=25°C, unless otherwise specified)

PARAMETER	SYMBOL	CONDITIONS	MIN	MAX	UNIT
Repetitive Peak Off-State Voltage	V <sub>DRM</sub>	C106M		600	V
		C106D		400	
Repetitive Peak Reverse Voltage	V <sub>RRM</sub>	C106M		600	V
		C106D		400	
Average On-State Current	I <sub>T(AV)</sub>	Half Sine wave, Tamb ≤ 109°C		2.5	А
On-State RMS Current	I <sub>T(RMS)</sub>	All Conduction Angles		4	Α
Non-Repetitive Surge Peak Onstate Current	I <sub>TSM</sub>	Full Sine Wave, T <sub>J</sub> =25°C, t=10ms		40	А
	l <sup>2</sup> t	t=10ms		6	A <sup>2</sup> s
Repetitive Rate of Rise of On-State Current After Triggering	di/dt	$I_{TM}$ =20A, $I_{G}$ =0.2A, $dI_{G}/dt$ =0.2A/ $\mu$ s		50	A/μs
Peak Gate Current	I <sub>GM</sub>			0.5	Α
Peak Gate Power	$P_GM$			1	W
Average Gate Power	P <sub>G(AV)</sub>	over any 20ms period		0.2	W
Storage Temperature Range	T <sub>STG</sub>		-40	150	°C
Operating Junction Temperature	TJ			125	°C



# Continental Device India Limited An ISO/TS 16949, ISO 9001 and ISO 14001 Certified Company





# ELECTRICAL CHARACTERISTICS (T<sub>J</sub>=25°C, unless otherwise specified)

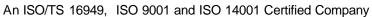
PARAMETER	SYMBOL	CONDITIONS	MIN	TYP	MAX	UNIT
Peak Repetitive Forward Blocking Current	I <sub>DRM</sub>	V <sub>DM</sub> =V <sub>DRM(MAX)</sub> , T <sub>J</sub> =125°C		0.1	0.5	mA
Peak Repetitive Reverse Blocking Current	I <sub>RRM</sub>	V <sub>RM</sub> =V <sub>RRM(MAX)</sub> , T <sub>J</sub> =125°C		0.1	0.5	mA
Peak On-State Voltage	V <sub>TM</sub>	I <sub>TM</sub> =4A		1.3	2.2	V
Gate Trigger Current	I <sub>GT</sub>	V <sub>DM</sub> =12V, I <sub>T</sub> =0.1A		50	200	μА
Gate Trigger Voltage	V <sub>GT</sub>	V <sub>DM</sub> =12V, I <sub>T</sub> =0.1A		0.4	1.5	V
Holding Current	Ін	V <sub>DM</sub> =12V, I <sub>GT</sub> =0.1A		0.3	6	mA
Latching Current	lL.	V <sub>DM</sub> =12V, I <sub>GT</sub> =0.1A		0.4	10	mA
Rise of Off-State Voltage	dV/dt	$V_{DM}=67\%V_{DRM(MAX)}, T_J=125^{\circ}C$	50	100		V/µs
Gate Controlled Turn-On Time	tgt	$I_{TM}$ =40A, $V_{DM}$ = $V_{DRM(MAX)}$ , $I_{G}$ =0.1A, $dI_{G}$ / $dt$ =5A/ $\mu$ s		2		μs

#### THERMAL RESISTANCE

PARAMETER	SYMBOL	MIN	TYP	MAX	UNIT
Junction to Case (AC)	R <sub>th(J-C)</sub>			3.0	K/W
Junction to Ambient	$R_{th(J-A)}$		75		K/W



#### Continental Device India Limited







#### TYPICAL CHARACTERISTICS CURVES

Fig. 1: Maximum average power dissipation versus average on-state current.

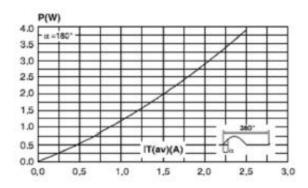


Fig.2 On-state characteristics (maximum values).

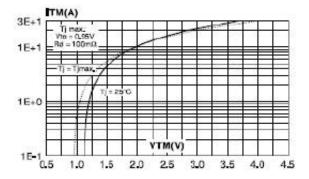
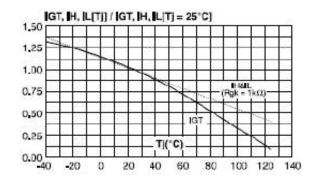


FIG-3 lative variation of gate trigger current, holding current and latching current versus junction temperature (typical values).





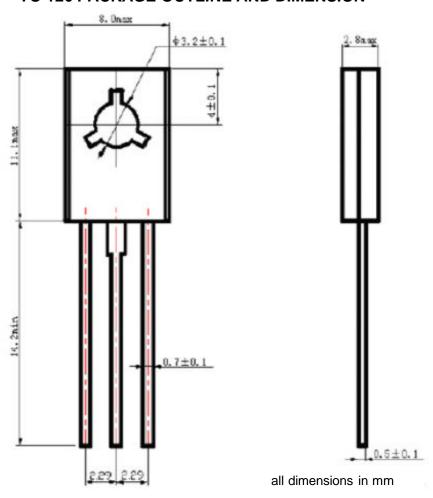
# Continental Device India Limited







### **TO-126 PACKAGE OUTLINE AND DIMENSION**





# Continental Device India Limited An ISO/TS 16949, ISO 9001 and ISO 14001 Certified Company





#### **Customer Notes**

#### **Component Disposal Instructions**

- 1. CDIL Semiconductor Devices are RoHS compliant, customers are requested to please dispose as per prevailing Environmental Legislation of their Country.
- 2. In Europe, please dispose as per EU Directive 2002/96/EC on Waste Electrical and Electronic Equipment (WEEE).

#### Disclaimer

The product information and the selection guides facilitate selection of the CDIL's Discrete Semiconductor Device(s) best suited for application in your product(s) as per your requirement. It is recommended that you completely review our Data Sheet(s) so as to confirm that the Device(s) meet functionality parameters for your application. The information furnished in the Data Sheet and on the CDIL Web Site/CD are believed to be accurate and reliable. CDIL however, does not assume responsibility for inaccuracies or incomplete information. Furthermore, CDIL does not assume liability whatsoever, arising out of the application or use of any CDIL product; neither does it convey any license under its patent rights nor rights of others. These products are not designed for use in life saving/support appliances or systems. CDIL customers selling these products (either as individual Discrete Semiconductor Devices or incorporated in their end products), in any life saving/support appliances or systems or applications do so at their own risk and CDIL will not be responsible for any damages resulting from such sale(s).

CDIL strives for continuous improvement and reserves the right to change the specifications of its products without prior notice.



CDIL is a registered Trademark of

#### Continental Device India Limited

C-120 Naraina Industrial Area, New Delhi 110 028, India.

Telephone + 91-11-2579 6150, 4141 1112 Fax + 91-11-2579 5290, 4141 1119
e-mail sales@cdil.com www.cdil.com

OINT NI - 1 100400D1 4004D1 0004004