Corning Cabelcon

-

N 3.9

BE

Rev. Jan 09

Compression Catalogue

CX3™ UltraEase™

General Information

Index	page
General Information	2-3
CX3™ RG6/59	4-6
CX3™ N	7
CX3™ Mini	8-9
CX3™ RG11	10-11
UltraEase™	12-13
Tools	14-15



Cabelcon introduced the CX3[™] in 2001 - the first high quality compression connectors designed and manufactured in Europe. Our extensive range of CX3[™] connectors are today being used by leading cable operators all over Europe and abroad.

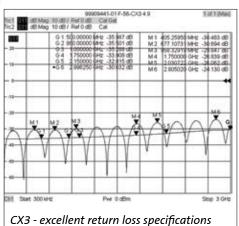
Cabelcon's range of CX3[™] and UltraEase[™] compression connectors covers a wide variety of applications such as CATV, TriplePlay, SMATV, satellite, broadcast, security and telecommunications applications.

On the following pages you will find much more information and details on our compression connectors including some technical specifications.





Cabelcon is ISO certified.



The CX3[™] and UltraEase[™] is made to fulfil professional requirements with outstanding technical performance and easy installation.

Detailed datasheets can in most cases be downloaded from our website – or requested from Cabelcon's Customer Service department.



NiTin-6™

All Cabelcon's CX3[™] connectors are plated with our unique NiTin-6[™] plating for the finest protection against environmental impacts and corrosion.

You can find much more information on NiTin-6™ on our website at www. cabelcon.dk



6.5 mm 6.5 mm





PushPin™

Cabelcon's patented PushPin™ system is the easy and secure way to a perfect connection. The PushPin™ system has three main functions:

- The pin is protected in the body during transportation (except CX3 5/8M) and is automatically pushed forward in place during installation of the cable before compression.
- The PushPin™ system grips and locks the inner conductor.
- The PushPin[™] eliminates blind entry when installing (visible indication of properly installed cable).
- Cabelcon PushPin[™] technology is implemented in our full range of CX3[™] RG7/11 connectors, CX3[™] Mini's and in some of our RG6/59 types. Also our UltraEase[™] BNC and RCA connectors are featuring our unique PushPin[™] system.

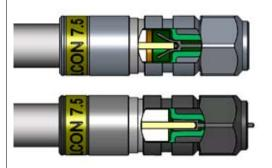
Coloured labels

Cabelcon's full range of CX3[™] and UltraEase[™] connectors are born with colour coded labels for easy and convenient determination of cable and connector sizes.

The labels can also be used as a guide for proper stripping lengths – which is 6.5 mm for both the innerand outer conductors on all CX3[™] and UltraEase[™] connectors.



CX3[™] pocket compression tool



Position one: The pin grips the inner conductor and makes sure that the cable is always inserted correctly in the connector

Position two: The pin locks the inner conductor as the cable is inserted while the pin is pushed forward in place – indicating that the cable is correctly installed

The shown example is our CX3™ RG11 F-connector but the principle is the same for our other CX3™ and UltraEase™ types. See also the CX3™ Mini PushPin™ pictures on page 8.



CX3[™] Compression Connectors

Corning Cabelcon's wide range of CX3-RG59/6 compression connectors is developed for high performance digital multimedia applications and meets the standards of SCTE and IEC. All specifications are excellent – among the best available in the market.

All CX3[™] types are plated with Cabelcon's unique Nitin-6[™] plating to ensure excellent protection against environmental impacts.

Easy identification of cable series and cable sizes can be done on location through the colour labelling on the body. The label also serves as a stripping guide (see page 3). The stripping dimensions meet the standard preparation lengths 6.5/6.5 mm.



With and without a wide nut.


CX3[™] IEC

The IECM male connectors can be installed with optional M14 nut and an O-ring for a secure and watertight connection to active components. Available in male & female in more sizes for RG6 & 59 cables.

CX3[™] F

The CX3[™] F-connectors are available for all cable sizes and also in many special versions beside the standard type. The one-piece F-connector comes with a free spinning nut - hex 11mm - for easy and reliable installation.

The standard CX3[™] F-connector can be used for all applications – indoor and outdoor - without any additional protection.





Optional nut and O-ring for CX3[™] IEC Male

CX3[™] BNCM

Corning Cabelcon BNC male connectors are developed for use in RF, broadcast, video, security and digital multimedia applications. All the well-known weaknesses with ordinary BNC connectors such as time consuming installation, many loose parts to assemble, poor pull-off strength and poor return loss (VSWR) have been eliminated with the Cabelcon CX3[™] BNC!





CX3[™] Special versions

Short versions are available for easy installation on hard PE cables. Other versions can be supplied without O-rings for indoor and head-end applications. Also versions are available with wide nuts and PushPin[™] system for safe and reliable installation. Push-on versions can be supplied for use where quick connection/ disconnection is required.

CX3[™] PushPin[™]

CX3[™] one-piece compression connector featuring Cabelcon's unique PushPin[™] system. The pin is integrated and protected in the body and moves forward in place as the cable is inserted to indicate proper installation before compression.



CX3™ Push-on connectors for RG6 cables





Operational to 3 GHz Impedance Shielding Eff. 30-862 MHz Return loss@1000 MHz Return loss@3000 MHz IMD (3rd order@2x100mW) IMD (IP3 value) AMP rating Max. Tensile strength (overall) Sealing test (IPX8 30 m/8 hours) Passed * Depending on the used cable

75 Ohm 100 dB* 38 dB* 24 dB* -120 dBc* +80 dBm* Cable data 120 N

Detailed datasheets for all types and sizes are available on request



CX3[™] IEC versions

CX3™ RG59/6 ... continued



CX3 compressed - view inside

Waterproof CX3™

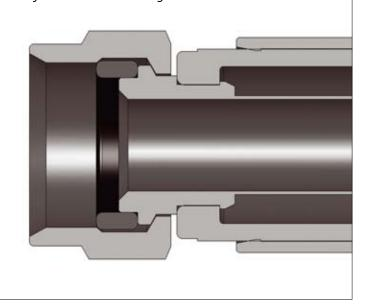
CX3[™] is 100 % waterproof – no additional protection is needed. All types with O-ring in the front part secure a watertight connection according to IPX8*

CX3[™] is Nitin-6[™] plated for excellent corrosion resistance. And the performance is excellent.

*(30 m water / 8 hours).

Corning Cabelcon CX3™ compression has a specially designed O-ring in the front to secure a watertight connection.

Order information	
 F-59-CX3 3.7 F-59-CX3 3.9 F-59-CX3 3.9 HEC F-56-CX3 4.9 F-56-CX3 5.1 F-56-CX3 5.3 F-56-CX3 8 3.7 F-59-CX3 B 3.7 F-59-CX3 B 3.9 F-56-CX3 B 4.9 F-56-CX3 B 5.1 F-56-CX3 B 5.3 F-56-CX3 B 5.1 SHORT F-56-CX3 B 5.1 SHORT F-56-CX3 B 5.1 SHORT F-56-CX3 H 4.9 SHORT F-56-CX3 5.1 Wide interface F-5C-CX3 5.7 	99909416-01 99909421-01 99909435-01 99909446-01 99909460-01 99909460-01 99939416-01 99939441-01 99939445-01 99939445-01 99939445-01 99939445-01 99909446-01 99949442 99909468 99909467-01
 F-Push-on 56-CX3 4.9 Short F-Push-on 56-CX3 5.1 Short F-Push-on 59-CX3 3.9 Short 	99909512 99909513 99909514
3 FM-56-CX3 4.9 Wide interface3 FM-56-CX3 5.1 Wide interface	99909517 99909519
9 E-56-CX3 4.9 9 E-56-CX3 5.1	99909540-01 99909545-01
 5 BNCM-59-CX3 3.7 5 BNCM-59-CX3 3.9 5 BNCM-59-CX3 3.9 HEC 5 BNCM-56-CX3 4.9 5 BNCM-56-CX3 5.1 	99909472-01 99909473-01 99909474-01 99909475-01 99909476-01
 6 IECM-59-CX3 3.9 6 IECM-56-CX3 4.9 6 IECM-56-CX3 5.1 6 IECF-59-CX3 3.9 6 IECF-56-CX3 4.9 6 IECF-56-CX3 5.1 	99909482-01 99909484-02 99909486-02 99909492-01 99909494-01 99909496-01
M14 nut and O-ring for IECM M13 nut and O-ring for CX3	99900570-01 99900569







CX3[™] for RG8 & RG58

The two new Cabelcon CX3[™] N/50 Ohm compression connectors for RG8 and RG58 cables are unique high performance connectors developed for replacement of the old "time-consuming to-install" Nconnectors.

Installation is easy, simple and more precise than ever before.



CX3[™] N/50 compression features

- Unique patented PushPin[™] system •
- Easy and safe installation in seconds •
- Fits most RG8 (RG58) types* of cables •
- One-piece connectors no loose parts •
- Replaces old "difficult-to-install" connectors •
- Waterproof without any additional protection •
- Professional quality and excellent performance •
- Simple instructions can be installed by anyone •

* with solid inner conductors. Stranded inner conductors to be soldered before installation.

Technical Data (typical) NM/50-RG8-CX3 7.5

Operational to 5 GHz Impedance 50 Ohm Shielding Eff. 50-1000 MHz 100 dB* Return loss 50-1000 MHz 33 dB* Return loss @ 900 MHz 40 dB* Return loss @ 1800 MHz 40 dB* IMD (3rd order@2x1W) -114 dBc* IMD (IP3 value) +86 dBm* AMP rating 7.5 A Max. Tensile strength (overall) 800 N Sealing test (IPX8 30 m/8 hours) Passed

g test (IPX8 30 m/8 hours) Passed

Technical Data (typical) NM/50-RG58-CX3 3.1

Operational to 6 GHz 50 Ohm Impedance Shielding Eff. 50-1000 MHz 105 dB* Return loss 50-1000 MHz 41 dB* Return loss @ 900 MHz 42 dB* Return loss @ 1800 MHz 35 dB* 31 dB* Return loss @ 2450 MHz IMD (3rd order@2x100 mW) IMD (IP3 value) -120 dBc* +80 dBm* AMP rating 9 A Max. Tensile strength (overall) 300 N Sealing test (IPX8 30 m/8 hours) Passed

* Depending on the used cable

Detailed datasheets are available on request





Vorder information

16	NM/50-RG8-CX3 7.5	99760833
17	NM/50-RG213-CX3 7.5	99760834
17	NM/50-RG58-CX3 3.1	99760100



Cabelcon CX3[™] Mini is the perfect choice for HDTV, Digital Video, Broadcast & Security applications

The unique compression system (patent pending) makes the installation easier than ever before.

The well-known installation difficulties with most other brands of mini crimpand compression connectors have now been eliminated as the cable slides very smoothly into the one piece connector without damaging the cable.


The CX3™ mini's are available with BNCM, IECM and FM interfaces. All parts are NiTin-6™ plated – including the inner conductors to ensure long-time resistant and reliable contacts.



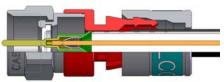
IECM-60-CX3 Mini 4.5

Unique PushPin[™] System


Cabelcon's PushPin[™] System ensures perfect installation result every time. The pin is pushed forward in proper position as the cable is inserted, while it grips and locks the inner conductor when proper pin positions have been reached.



Cable partly inserted - not compressed



Cable fully inserted - not compressed



Cable fully inserted and compressed



CX3 pocket tool for CX3 Mini 4.5



FM-60-CX3 Mini 4.5



BNCM-60-CX3 Mini 4.5

CX3[™] MINI compression features

- Easy and safe installation in seconds
- Covers a fairly large range of MINI cable sizes
- PushPin[™] System for safe and visible installation
- Nitin-6[™] plated for excellent corrosion resistance
- Unique compression system (pat. pending)
- One-piece connectors no loose parts
- Operational to 3 GHz



Mini size markings

The size marking for Cabelcon mini connectors such as M 4.5 indicates that this connector covers most mini cables with a jacket diameter close to 4.5 mm.





PushPin[™] - before and after compression

Safe connections with PushPin™

Cabelcon's unique 0.9 mm F-Push-Pin[™] makes a proper and safe connection to female ports – sensitive to thin inner conductors.



FM - RG179-CX3 Mini 3.1

Technical Data (typical) FM-60-CX3 Mini

Operational to 3 GHz Impedance Shielding Eff. 30-862 MHz Return loss@1000 MHz (typ) Return loss@3000 MHz (typ) IMD (3rd order@2x100mW) IMD (IP3 value) AMP rating Max. Tensile strength (overall)

75 Ohm 100 dB* 36 dB* 32 dB* -120 dBc* +80 dBm* 5 A 120 N

* Depending on the used cable

M4.5 FT version

M4.5 is also available as FT (feed through) type without the Push-Pin[™] system. The FT version is equipped with two special designed O-rings to make M4.5 FT completely waterproof.

> 7 7

> 7

7

8

8



F 60-CX3 Mini 4.5 - before and after compression

Order information

F 60-CX3 Mini 4.5	99909405
FM-RG179-CX3 Mini 3.1	99909402-01
FM-60-CX3 Mini 4.5	99909404-01
IECM-60-CX3 Mini 4.5	99909487-01
BNCM-RG179-CX3 Mini 3.1	99909462-01
BNCM-60-CX3 Mini 4.5	99909464-01

Please checkout www.cabelcon.dk for the latest information about types and item numbers







Corning Cabelcon's wide range of CX3-RG7/11 compression connectors are developed for high performance digital multimedia applications and meet the standards of SCTE and IEC. All specifications are excellent - among the best available in the market.









3.5/12M-RG11-CX3 7.5

For safe indication of proper cable installation before compression takes place



CX3™ replaces hardline RG11 connectors

CX3™ RG11 compression features

- PushPin[™] System
- Waterproof design
- Easy & safe installation
- Excellent specifications
- Replaces hardline RG11 connectors
- Available in FM, 3.5/15M&F, 5/8MU, IEC14M & BNC



The CX3[™] RG7/11 connectors features Cabelcon's unique patented PushPin[™] (movable pin) system. The pin is protected in the body during transportation (except 5/8M) and is automatically pushed forward in place during installation of the cable before compression takes place.

This is an easy way to ensure a perfect connection (read more about PushPin™ on page 3 & 8).







All RG7/11 connectors come with a free spinning nut for easy installation:

- Coloured labels to indicate size and serve also as a guide for proper stripping dimensions (6.5/6.5 mm)
- No need for additional sealing. O-rings in the front part secure a watertight connection according to IPX8 (BNC excluded)
- Wide range of tools available for easy and secure installation

ſ	Technical Data (typical)	FM-RG11-CX3
	Operational to 3 GHz Impedance Shielding Eff. 30-862 MHz Return loss@1000 MHz Return loss@3000 MHz IMD (3rd order@2x100mW) IMD (IP3 value) AMP rating Max. Tensile strength (overall) Sealing test (IPX8 30 m/8 hours) * Depending on the used cable	75 Ohm 100 dB* 36 dB* 28 dB* -135 dBc* +92 dBm* 7.5 A 200 N Passed
	Detailed datasheets are available	e on request

۲	Order information							
10	FM-RG7-CX3 6.0	99909500-01						
10	FM-RG11-CX3 7.5	99909510-01						
	FM-RG11Q-CX3 7.5	99909515-01						
11	3.5/12M-RG11-CX3 7.5	99909520-01						
12	3.5/12F-RG11-CX3 7.5	99909530						
13	5/8MU-RG11-CX3 7.5	99909525						
13	5/8MU-RG11Q-CX3 7.5	99909527						
14	IÉC14M-RG11-CX3 7.5	99909535						
15	BNCM-RG110 CX3 7.5	99909536						
	CX3 Type 220							
	FM-220-CX3	99909511						
*11	3.5/12M-220-CX3	99909521						
*13	3.5/12M-220-CX3 5/8MU-220-CX3	99909526						
* Co	ring/strip tool 220 STL item	no.98120102 is required						
for	pring/strip tool 220 STI, item no.98120102 is required or type 220 cable preparation							
	cype 220 cubic preparation							

UltraEase™ for RG59/6 & Mini



UltraEase™ BNC with PushPin™ System



UltraEase[™] is the next generation in high performance "F" connectors.

This series of compression connectors combines ease of installation with superior performance.

The UltraEase[™] 59 & 6 connector design incorporates a patented free spinning nut making installation faster and more reliable. Patented grooved nut design provides improved grip and ease of installation in tight locations.

UltraEase[™] compression technology provides 360 degrees of contact to the cable, providing excellent RF shielding integrity and a complete seal to the cable jacket that locks out moisture.




UltraEase™ features

- Screening Class A (F)
- Free spinning nuts
- Operational to 3 GHz
- Very easy installation in seconds
- Lowest activation force available
- Covers a large range of cable sizes
- One-piece design no loose parts
- F-male, BNCmale & RCA male available
- Coloured labels with size marking
- 360 degrees contact to the cable





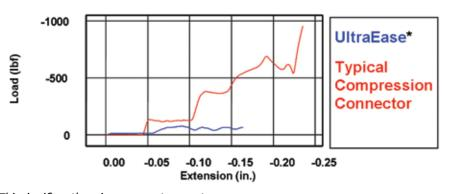




Easy and safe installation

After compression the connector post has a conventional recessed position. This is another feature that helps the technician to install the connector correctly every time.





This significantly unique concept presents the lowest activation force available in a high performance compression connector.



· · · · · · · · · · · · · · · · · · ·	
Technical Data (typical)) GF-UE 6
Operational to 3 GHz Impedance Shielding Eff. 30-862 MHz Return loss@1000 MHz (typ) Return loss@3000 MHz (typ) IMD (3rd order@2x100mW) IMD (IP3 value) AMP rating Max. Tensile strength (overall) * Depending on the used cable	75 Ohm 125 dB* 36 dB* 24 dB* -150dBc* +94 dBm* cable data 200 N
Detailed datasheets are availabl	e on request

Ordering information 99909300 18 GAF-UE-M 18 GAF-UE-MO 99909301 18 GF-UE-59-03 Nitin 99909382 GF-UE-59O-03 99909304-01 18 GAF-UE-59-HEC 99909305 18 GF-UE-6-03 Nitin 18 99909386 GF-UE-6 (5.1) 99909307 18 GF-UE-6Q-03 99909308-01 18 20 GA-RCA-UE-M 99909310 20 GA-RCA-UE-MO 99909311 20 GA-RCA-UE-59 99909312 GA-RCA-UE-59Q 99909314 20 GA-RCA-UE-6 99909316 20 20 GA-RCA-UE-6Q 99909318 18 GF-UR-59 99909319 18 GF-UR-6 99909321 18 GF-UR-6 w. Interface O-ring 99909322 18 GF-UR-59-SR 99909345 18 GF-UR-6-SR 99909348 GA-BNC-UE-M 99909350 19 GA-BNC-UE-MQ 19 99909351 GA-BNC-UE-59 99909352 GA-BNC-UE-59O 99909354 19

GA-BNC-UE-59-HEC 19 GA-BNC-UE-6 19 GA-BNC-UE-6Q 19

19

Please find the latest information on www.cabelcon.dk

99909355

99909356

99909358

This tool is intended for home-installations (not recommended for professional use)

9

Crimp & Compression Tools 13

1

2



400

Y How to find the right tools

1. Find the reference number in the order information boxes on the previous pages

2. Choose the corresponding reference number in the tools matrix and select the matching tools





		T	-			1						
	Picture number	-	5	e	4	5	9	2	∞	б	10	11
Reference number	Tools Matrix Select your connector below	Cable cutter drop RG 59/6/11 CC for copper cladded steel 98028619	Cable cutter drop RG59/6/7/11 98028621-01	Rotary cable stripper LDT Mini 98500995	Rotary Cable stripper EUR LDT 98501004	Rotary cable stripper RG 6/59 98501010	Rotary cable stripper RG11 98501102	CAT-AS-IEC/RCA-FX 98029049	G-CAT Multimedia tool 98029064	Pocket Installer RG6/59 98501040	CX3 pocket tool 59/6 98029070	CX3 pocket tool 59/6 BNC 98029074
1	CX3 F-series RG 59/6 (ex. SHORT)	•	•		•	•		•	•	•	•	
2	CX3 F-series all Short versions	•	•		•	•				•		
3	CX3 FM-series RG 59/6 (with pin)	•	•		•	٠				•		•
4	CX3 F Push-on Short RG 59/6	•	•		•	•				•		
5	CX3 BNCM series RG 59/6	٠	•		٠	•				•		•
6	CX3 IECM/IECF series RG 59/6	٠	•		٠	•		•	•	•	•	
7	CX3 Mini Series F & IEC	•	٠	٠		٠					٠	
8	CX3 Mini Series BNC	•	•	٠		•						•
9	CX3 E-series RG 59/6	•	٠		٠	•		٠				
10	CX3 FM-series RG 7/11 6.0/7.5	•	•				•	٠				
11	CX3 3.5/12M RG11 7.5	٠	٠				٠					
12	CX3 3.5/12F RG11 7.5	٠	•				٠					
13	CX3 5/8MU RG11 7.5	•	٠				•					
14	CX3 IEC14M RG11 7.5	•	•				•					
15	CX3 BNCM RG11 7.5	•	•				•					
16	CX3 NM/50 - RG8 (50 Ohm)	•	•				•					
17	CX3 NM/50 – RG 58 (50 Ohm)	•	•			•						
18	UltraEase/UltraRange F-series	•	•		•	•		•	•	•	•	
19	UltraEase BNC-series	•	•		•	•			٠	٠		
20	UltraEase RCA-series	•	٠		٠	•		•	٠	•		
21	UltraRange F-series	•	•		•	•		•	•	•	•	



Changes, errors and omissions

Corning Cabelcon strives to provide the most complete and accurate information on all products and services. However our product program is under continuous development.

We can not be held responsible for any changes, errors or omissions in this catalogue.

Please contact our service department or checkout our website for the latest information.



Corning Cabelcon ApS Industriparken 10 DK-4760 Vordingborg Denmark T +45 55 98 55 99 F +45 55 98 55 04 cabelcon@cabelcon.dk www.cabelcon.dk