inventronics

IT FIT 75/220...240/1A6 CS L

ICUTRONIC IT FIT CS L (SELV) | Linear / Area Constant Current - Non dimmable



Product family features

- Output current up to 1600 mA
- Output power up to 75 W
- Low THD <15% @ full load
- Input voltage: 220 240 VAC
- Ambient temp range ta: -25 to +50 °C
- Wide output voltage range
- Low LF-ripple < 5%
- Very high efficiency up to 87%
- Fixed output (no dimming)
- 5 years guarantee*

Product family benefits

- Flexible with 1 driver offers 4 output currents
- High quality light with very low ripple
- Very high efficiency up to 87%
- Enable slim fixture design with flat 21 mm height metal housing
- Long lasting and high reliability
- SELV driver



Areas of application

- Linear and area lighting
- Office, industrial and shop lighting



Technical data

Electrical data

Nominal input voltage	220240 V	
Mains frequency	50/60 Hz	
Input voltage AC	198264 V	
Input voltage DC	not relevant	
Current set	DipSwitch	
Total harmonic distortion	< 15 %	
Power factor λ	0.94C0.98	
Efficiency in full-load	88 % ¹⁾	
Device power loss	9.77 W	
Inrush current	19.8 A ²⁾	
Max. ECG no. on circuit breaker 10 A (B)	12	
Max. ECG no. on circuit breaker 16 A (B)	19	
Surge capability (L/N-Ground)	2 kV	
Surge capability (L-N)	1 kV	
Nominal output voltage	2354 V	
U-OUT (working voltage)	< 60 V	
Nominal output current	1300 mA / 1400 mA / 1500 mA / 1600 mA ³⁾	
Default output current	1600 mA	
Output current tolerance	±7.5 %	
Output ripple current (100 Hz)	< 5 %	
Output PSTLM	≤1	
Output SVM	≤0.4	
Nominal output power	29.9-76.8 W	
Maximum output power	76.8 W	
Galvanic isolation	SELV	

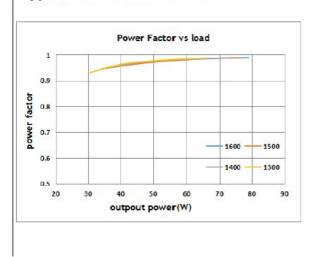
¹⁾ at 230 V, 50 Hz

²⁾ t $_{\rm width}$ = 220 µs typical (measured at 50 % I $_{\rm peak})$ 3) $\pm5\%$

inventronics

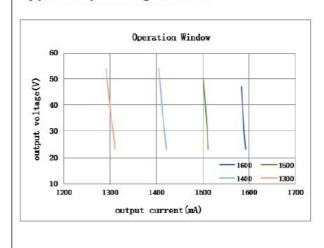
Typical Power Factor v Load

Typical Power factor vs load



Operating Window

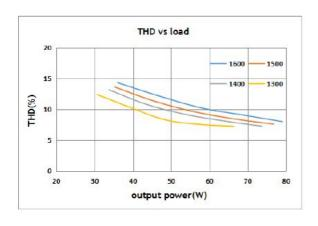
Typical Operating window



IT FIT 75/220-240/1A6 CS L

Typical THD v Load

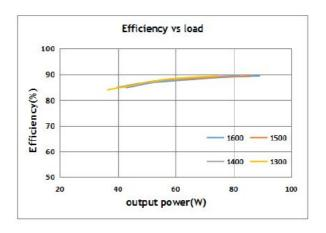
Typical THD vs load



IT FIT 75/220-240/1A6 CS L

Typical Efficiency v Load 230 V 50 Hz

Typical Efficiency vs load

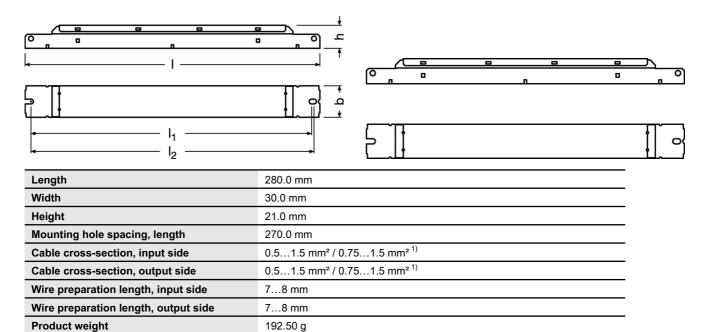


IT FIT 75/220-240/1A6 CS L

IT FIT 75/220-240/1A6 CS L

inventronics

Dimensions & weight



¹⁾ Solid/ Flexible Leads

Colors & materials

Casing material	Metal
Temperatures & operating conditions	

Ambient temperature range	-25+50 °C
Maximum temperature at tc test point	75 °C
Max.housing temperature in case of fault	110 °C
Temperature range at storage	-2580 °C
Permitted rel. humidity during operation	585 % ¹⁾

¹⁾ Maximum 56 days/year at 85 %



Lifespan

ECG lifetime	50000 h / 100000 h ¹⁾

1) At T_c = 75°C / 10% failure rate / At T_c = 65°C / 10% failure rate

Additional product data

Encapsulated	No
--------------	----

Capabilities

Programming interface	Dipswitch
Dimmable	No
Constant lumen function	No
Max. cable length to lamp/LED module	2.0 m ¹⁾
Suitable for fixtures with prot. class	1/11
Type of connection, input side	Push terminal
Type of connection, output side	Push terminal
Number of channels	1
Overheating protection	Automatic reversible
Overload protection	Automatic reversible
Short-circuit protection	Automatic reversible
Intended for no-load operation	No
No-load proof	Yes

¹⁾ Output wires must be routed as close as possible to each other



Programming

Programming device	not relevant
Tuner4TRONIC	No

Certificates & standards

Approval marks – approval	CE / ENEC / CCC / RCM / BIS / TISI / EAC / UKCA			
Standards	Acc. to IEC 61347-1 / Acc. to IEC 61347-2-13 / Acc. to IEC 62384 / Acc. to IEC 61000-3-2 / Acc. to IEC 61547 / Acc. to IEC 6100-4-5			
Type of protection	IP20			
Protection class	I,II			

Logistical data

Environmental information

Information according Art. 33 of EU Regulation (EC) 1907/2006 (REACh)			
Date of Declaration 24-03-2024			
Primary Article Identifier	4062172212762		
Declaration No. in SCIP database	In work		



Download Data

File		
Certificates	PDF	►IT FIT CS L DEKRA 35 117749 080321
Certificates	PDF	►IT FIT CS L CB NL 71241 080321
Certificates	PDF	►IT FIT CS L CB NL 100907 231023
Certificates	PDF	►IT FIT CS L DEKRA 35 120271 201123
Certificates	PDF	►IT FIT 75 CS L CCC 2020171002003127 201123
Declarations of conformity	PDF	►IT FIT CS L CE 4205372 161023
Declarations of conformity	PDF	►IT FIT CS L UK DoC 4281081 040923

Ecodesign regulation information:

Intended for use with LED modules.

The forward voltage of the LED light source shall be within the defined operating window of the control gear in all operating conditions including dimming if applicable.

Separate control gear and light sources must be disposed of at certified disposal companies in accordance with Directive 2012/19/EU (WEEE) in the EU and with Waste Electrical and Electronic Equipment (WEEE) Regulations 2013 in the UK. For this purpose, collection points for recycling centres and take-back systems (CRSO) are available from retailers or private disposal companies, which accept separate control gear and light sources free of charge. In this way, raw materials are conserved and materials are recycled.



Logistical Data

Product code	Product description	Packaging unit (Pieces/Unit)	Dimensions (length x width x height)	Volume	Gross weight
4062172212762	IT FIT 75/220240/1A6 CS L	Shipping carton box 20 Pieces	307 x 162 x 130 mm	6.47 dm³	4215.00 g

The mentioned product code describes the smallest quantity unit which can be ordered. One shipping unit can contain one or more single products. When placing an order, for the quantity please enter single or multiples of a shipping unit

References / Links

References / Links

* For more information on the multi-level guarantee and the terms and conditions of the guarantee visit https://www.inventronics-light.com/multilevel-guarantees

Disclaimer

Subject to change without notice. Errors and omission excepted. Always make sure to use the most recent release.