
inventronics

IT FIT 60/220...240/350 CS D L

ICUTRONIC IT FIT D CS L (non-isolated) | Linear / Area Constant Current - Non dimmable



Product family features

- Low THD <15% @ full load
- Input voltage: 220 240 VAC
- Ambient temp range ta: -25 to +50 °C
- Wide output voltage range
- Low LF-ripple < 5%
- Fixed output (no dimming)
- 5 years guarantee*

Product family benefits

- Flexible with 1 driver offers 4 output currents
- High quality light with very low ripple
- Very high efficiency
- Enable slim fixture design with flat 21 mm height metal housing
- Long lasting and high reliability
- Non-isolated driver



Areas of application

- Linear and area lighting
- Office, industrial and shop lighting



Technical data

Electrical data

Nominal input voltage	220240 V
Mains frequency	50/60 Hz
Input voltage AC	198264 V
Input voltage DC	not relevant
Current set	DipSwitch
Total harmonic distortion	< 15 % ¹⁾
Power factor λ	0.90C0.98 ²⁾
Efficiency in full-load	93 % ³⁾
Device power loss	4.6 W
Protective conductor current	not relevant
Inrush current	29.9 A ⁴⁾
Max. ECG no. on circuit breaker 10 A (B)	15
Max. ECG no. on circuit breaker 16 A (B)	25
Surge capability (L/N-Ground)	2 kV ⁵⁾
Surge capability (L-N)	1 kV ⁶⁾
Nominal output voltage	90175 V ⁷⁾
U-OUT (working voltage)	250 V
Nominal output current	200 mA / 250 mA / 300 mA / 350 mA ⁸⁾
Default output current	350 mA
Output current tolerance	±7.5 %
Output ripple current (100 Hz)	< 5 %
Output PSTLM	≤1
Output SVM	≤0.4
Nominal output power	20.761.2 W
Maximum output power	61.2 W
Galvanic isolation	Non isolated

¹⁾ At full load

²⁾ Full load at 220...240 V_{AC}/50 Hz

³⁾ at 230 V, 50 Hz

⁴⁾ t_{width} = 220 µs typical (measured at 50 % I_{peak}) 5) L/N – PE acc to EN 61547 Cluase 5.7

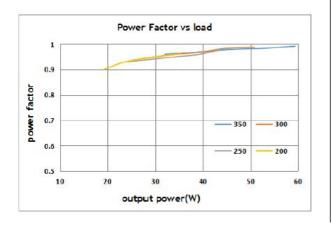
⁷⁾ At 200/250 mA output current / At 300/350 mA output current

^{8) ±5%}

inventronics

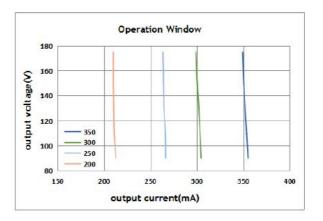
Typical Power Factor v Load

Typical Power factor vs load



Operating Window

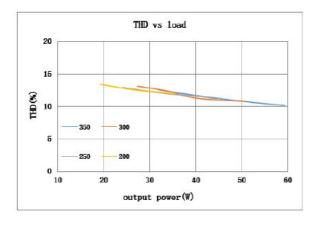
Typical Operating window



IT FIT 60/220-240/350 CS D L

Typical THD v Load

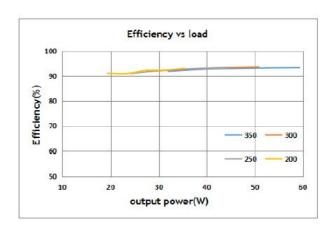
Typical THD vs load



IT FIT 60/220-240/350 CS D L

Typical Efficiency v Load 230 V 50 Hz

Typical Efficiency vs load

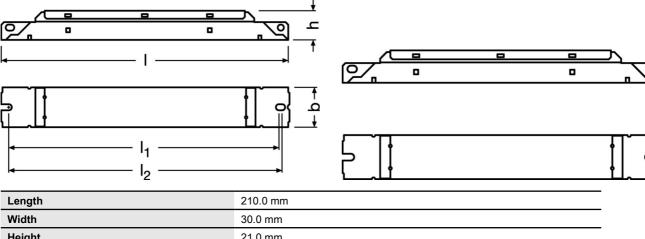


IT FIT 60/220-240/350 CS D L

IT FIT 60/220-240/350 CS D L

inventronics

Dimensions & weight



Length	210.0 mm
Width	30.0 mm
Height	21.0 mm
Mounting hole spacing, length	200.0 mm
Cable cross-section, input side	0.51.5 mm ² / 0.751.5 mm ² ¹⁾
Cable cross-section, output side	0.51.5 mm ² 1)
Wire preparation length, input side	78 mm
Wire preparation length, output side	78 mm
Product weight	124.00 g

¹⁾ Solid/ Flexible Leads

Colors & materials

|--|

Temperatures & operating conditions

Ambient temperature range	-25+50 °C
Maximum temperature at tc test point	75 °C
Max.housing temperature in case of fault	110 °C
Temperature range at storage	-2580 °C
Permitted rel. humidity during operation	585 % ¹⁾

¹⁾ Maximum 56 days/year at 85 %



Lifespan

ECG lifetime	50000 h / 100000 h ¹⁾

¹⁾ At maximum $T_c = 70^{\circ}$ C / 10% failure rate

Additional product data

Encapsulated	No

Capabilities

Dimmable	No
Constant lumen function	No
Max. cable length to lamp/LED module	2.0 m ¹⁾
Suitable for fixtures with prot. class	1/11
Type of connection, input side	Push terminal
Type of connection, output side	Push terminal
Number of channels	1
Overheating protection	Automatic reversible
Overload protection	Automatic reversible
Short-circuit protection	Automatic reversible
Intended for no-load operation	No
No-load proof	Yes

¹⁾ Output wires must be routed as close as possible to each other



Programming

Programming device	not relevant
Tuner4TRONIC	No
Tuner4TRONIC Field App	No
Box programming	No

Certificates & standards

Approval marks – approval	CE / ENEC / CCC / RCM / BIS / EAC / UKCA / TISI
Standards	Acc. to IEC 61347-1 / Acc. to IEC 61347-2-13 / Acc. to IEC 62384 / Acc. to IEC 61000-3-2 / Acc. to IEC 61547 / Acc. to IEC 6100-4-5
Type of protection	IP20
Protection class	1

Logistical data

Commodity code	85044083900

Environmental information

Information according Art. 33 of EU Regulation (EC) 1907/2006 (REACh)	
Date of Declaration	24-03-2024
Primary Article Identifier	4062172212748
Declaration No. in SCIP database	In work



Download Data

File		
Certificates	PDF	►IT FIT CS L DEKRA 35 117749 080321
Certificates	PDF	►IT FIT CS L CB NL 71241 080321
Certificates	PDF	►IT FIT CS L CB NL 100907 231023
Certificates	PDF	►IT FIT CS L DEKRA 35 120271 201123
Certificates	PDF	►IT FIT 60 75 CS D L CCC 2020171002003123 281123
Mandatory Publications	PDF	►IT FIT CS D L CE 4205375 161023
Mandatory Publications	PDF	►IT FIT CS D L UK DoC 4281080 040923
User instruction	PDF	►User instruction

Ecodesign regulation information:

Intended for use with LED modules.

The forward voltage of the LED light source shall be within the defined operating window of the control gear in all operating conditions including dimming if applicable.

Separate control gear and light sources must be disposed of at certified disposal companies in accordance with Directive 2012/19/EU (WEEE) in the EU and with Waste Electrical and Electronic Equipment (WEEE) Regulations 2013 in the UK. For this purpose, collection points for recycling centres and take-back systems (CRSO) are available from retailers or private disposal companies, which accept separate control gear and light sources free of charge. In this way, raw materials are conserved and materials are recycled.



Logistical Data

Product code	Product description	Packaging unit (Pieces/Unit)	Dimensions (length x width x height)	Volume	Gross weight
4062172212748	IT FIT 60/220240/350 CS D L	Shipping carton box 20 Pieces	237 x 162 x 130 mm	4.99 dm³	2789.00 g

The mentioned product code describes the smallest quantity unit which can be ordered. One shipping unit can contain one or more single products. When placing an order, for the quantity please enter single or multiples of a shipping unit

Disclaimer

Subject to change without notice. Errors and omission excepted. Always make sure to use the most recent release.